

Contents

Freedom Concept P4 - 5 Cut off Machine P20 Super Hero 6.0Ah 18V Cordless Sets P6 Table Saw P20 3.6 V Li-lon P7 - 8 Compound Mitre Saw P20 12 V Li-lon P8 - 11 Mitre Saw Stand P20 18 V Li-lon P8 - 11 Table Saw Stand P20 18 V Li-lon P1 - 1 Foam Cutter P21 14 A V Battery Pack P12 - 1 Foam Cutter P21 14 A V Battery Pack P12 - 1 Polisher P21 18 V Battery Pack P12 - 2 Polisher P21 18 V Battery Pack P12 - 2 Belt Sander P21 16 V Battery Pack P12 - 2 Bolisher P21 16 V Battery Pack P12 - 2 Belt Sander P21 16 V Battery Pack P12 - 2 Belt Sander P21 16 V Battery Pack P12 - 2 Belt Sander P21 18 V Battery Pack P12 - 2 Belt Sander P21 18 V Battery Pack P12 - 2 Belt Sander P21	Heavy Duty	P3	Slide Mitre Saw	P20
3.6 V Li-lon P7 Compound Mitre Saw P20 12 V Li-lon P7 - 8 Mitre Saw Stand P20 14.4 V Li-lon P8 Table Saw Stand P20 18 V Li-lon P8 - 11 Planer P21 16 V Li-lon P11 Foam Cutter P21 12 V Battery Pack P12 Eccentric Sander P21 14.4 V Battery Pack P12 Polisher P21 18 V Battery Pack P12 Belt Sander P21 18 V Battery Pack P12 Belt Sander P21 18 V Battery Pack P12 Blower P21 18 V Battery Pack P12 Belt Sander P21 18 V Battery Pack P12 Blower P21 19 V J Valv Starter Kit P12 Blower P22 12 V J 18 V Starter Kit P12	Freedom Concept	P4 - 5	Cut off Machine	P20
12 V Li-lon P7 - 8 Mittre Saw Stand P20 14.4 V Li-lon P8 Table Saw Stand P20 18 V Li-lon P8 - 11 Planer P21 36 V Li-lon P11 Foam Cutter P21 12 V Battery Pack P12 Eccentric Sander P21 14.4 V Battery Pack P12 Orbital Sander P21 18 V Battery Pack P12 Polisher P21 18 V Battery Pack P12 Belt Sander P21 18 V Battery Pack P12 Blower P21 18 V Battery Pack P12 Belt Sander P21 18 V Battery Pack P12 Bolisher P21 18 V Battery Pack P12 Belower P21 18 V Battery Pack P12	Super Hero 6.0Ah 18V Cordless Sets	P6	Table Saw	P20
14.4 V Li-lon P8 Table Saw Stand P20 18 V Li-lon P8 - 11 Planer P21 36 V Li-lon P11 Foam Cutter P21 12 V Battery Pack P12 Eccentric Sander P21 14.4 V Battery Pack P12 Polisher P21 18 V Battery Pack P12 Belt Sander P21 ProCore 18 V P12 Belt Sander P21 Box Battery Pack P12 Blower P21 - 22 Charger P12 Blower P21 - 22 Charger P12 Hot Air Gun P22 L-BOXX P12 Mini Router / Trimmer P22 L-BOXX P12 Wet & Dry Vacuum Cleaner P22 Duil P12, P14 Cordless Optical Scope P23 Dust Free Solution P13 Laser Rangefinder P23 Impact Drill P14 Detector P23 Multi-Cutter P14 Thermo Detector P23 - 24 Rotary Hammer with SDS-Max P15	3.6 V Li-Ion	P7	Compound Mitre Saw	P20
18 V Li-lon P8 · 11 Planer P21 36 V Li-lon P11 Foam Cutter P21 12 V Battery Pack P12 Eccentric Sander P21 14.4 V Battery Pack P12 Orbital Sander P21 18 V Battery Pack P12 Belt Sander P21 ProCore 18 V P12 Belt Sander P21 36 V Battery Pack P12 Blower P21-22 Charger P12 Hot Air Gun P22 L-BOXX P12 Wet & Dry Vacuum Cleaner P22 12 V / 18 V Starter Kit P12 Wet & Dry Vacuum Cleaner P22 Dust Free Solution P13 Laser Rangefinder P23 10 ust Free Solution P13 Laser Rangefinder P23 Multi-Cutter P14 Thermo Detector P23 Multi-Cutter P14 Thermo Detector P23-24 Rotary Hammer P14-15 Line Laser P24 Rotary Hammer with SDS-Max P15 Point Laser P24 <t< td=""><td>12 V Li-lon</td><td>P7 - 8</td><td>Mitre Saw Stand</td><td>P20</td></t<>	12 V Li-lon	P7 - 8	Mitre Saw Stand	P20
36 V Li-lon P11 Foam Cutter P21 12 V Battery Pack P12 Eccentric Sander P21 14.4 V Battery Pack P12 Orbital Sander P21 18 V Battery Pack P12 Polisher P21 ProCore 18 V P12 Belt Sander P21 ProCore 18 V P12 Blower P21-22 Charger P12 Hot Air Gun P22 L-BOXX P12 Mini Router / Trimmer P22 L-BOXX P12 Wet & Dry Vacuum Cleaner P22 12 V / 18 V Starter Kit P12 Wet & Dry Vacuum Cleaner P22 12 V / 18 V Starter Kit P12 Wet & Dry Vacuum Cleaner P22 12 V / 18 V Starter Kit P12 Wet & Dry Vacuum Cleaner P22 12 V / 18 V Starter Kit P12 Wet & Dry Vacuum Cleaner P22 12 V / 18 V Starter Kit P12 Wet & Dry Vacuum Cleaner P22 12 V / 18 V Starter Kit P12 Cordless Optical Scope P23 12 V / 18 V Starter Kit P12	14.4 V Li-Ion	P8	Table Saw Stand	P20
12 V Battery Pack P12 Eccentric Sander P21 1.4.4 V Battery Pack P12 Orbital Sander P21 18 V Battery Pack P12 Polisher P21 ProCore 18 V P12 Belt Sander P21 36 V Battery Pack P12 Blower P21-22 Charger P12 Hot Air Gun P22 L-BOXX P12 Wet & Dry Vacuum Cleaner P22 Drill P12, P14 Cordless Optical Scope P23 Dust Free Solution P13 Laser Rangefinder P23 Impact Drill P14 Detector P23 Multi-Cutter P14 Thermo Detector P23-24 Rotary Hammer P14-15 Line Laser P24 Rotary Hammer with SDS-Max P15 Point Laser P24 Magnetic Drill Stand P15 Electronic Line Laser P24 Magnetic Drill Stand P15 Electronic Line Laser P25 Demolition Hammer P16 Rotation Laser Level P25	18 V Li-lon	P8 - 11	Planer	P21
14.4 V Battery Pack P12 Orbital Sander P21 18 V Battery Pack P12 Polisher P21 ProCore 18 V P12 Belt Sander P21 36 V Battery Pack P12 Blower P21 - 22 Charger P12 Hot Air Gun P22 L-BOXX P12 Mini Router / Trimmer P22 12 V / 18 V Starter Kit P12 Wet & Dry Vacuum Cleaner P22 Drill P12, P14 Cordless Optical Scope P23 Dust Free Solution P13 Laser Rangefinder P23 Multi-Cutter P14 Detector P23 Multi-Cutter P14 Thermo Detector P23 - 24 Rotary Hammer with SDS-Max P15 Line Laser P24 Rotary Hammer with SDS-Max P15 P15 - 16 Combi Laser P24 Magnetic Drill Stand P15 Electronic Line Laser P24 Dust Extractor P15 - 16 Combi Laser P25 Straight Grinder P17 - 18 Rotation Laser Lev	36 V Li-Ion	P11	Foam Cutter	P21
18 V Battery Pack P12 Polisher P21 ProCore 18 V P12 Belt Sander P21 36 V Battery Pack P12 Blower P21 - 22 Charger P12 Hot Air Gun P22 L-BOXX P12 Mini Router / Trimmer P22 12 V / 18 V Starter Kit P12 Wet & Dry Vacuum Cleaner P22 Drill P12, P14 Cordless Optical Scope P23 Dust Free Solution P13 Laser Rangefinder P23 Impact Drill P14 Detector P23 Multi-Cutter P14 Thermo Detector P23 Rotary Hammer P14 + 15 Line Laser P24 Rotary Hammer with SDS-Max P15 Point Laser P24 Magnetic Drill Stand P15 Electronic Line Laser P24 Dust Extractor P15 - 16 Combi Laser P25 Straight Grinder P17 Digital Inclinometer P25 Straight Grinder P17 - 18 Rotation Laser Level P25 <td>12 V Battery Pack</td> <td>P12</td> <td>Eccentric Sander</td> <td>P21</td>	12 V Battery Pack	P12	Eccentric Sander	P21
ProCore 18 V P12 Belt Sander P21 36 V Battery Pack P12 Blower P21 - 22 Charger P12 Hot Air Gun P22 L-BOXX P12 Mini Router / Trimmer P22 12 V / 18 V Starter Kit P12 Wet & Dry Vacuum Cleaner P22 Drill P12, P14 Cordless Optical Scope P23 Dust Free Solution P13 Laser Rangefinder P23 Impact Drill P14 Detector P23 Multi-Cutter P14 Thermo Detector P23 - 24 Multi-Cutter P14 Thermo Detector P23 - 24 Motary Hammer P14 - 15 Line Laser P24 Rotary Hammer with SDS-Max P15 Point Laser P24 Magnetic Drill Stand P15 Electronic Line Laser P24 Dust Extractor P15 - 16 Combi Laser P25 Demolition Hammer P16 Rotation Laser Level P25 Straight Grinder P17 - 18 Angle Measurer P25	14.4 V Battery Pack	P12	Orbital Sander	P21
36 V Battery PackP12BlowerP21 - 22ChargerP12Hot Air GunP22L-BOXXP12Mini Router / TrimmerP2212 V / 18 V Starter KitP12Wet & Dry Vacuum CleanerP22DrillP12, P14Cordless Optical ScopeP23Dust Free SolutionP13Laser RangefinderP23Impact DrillP14DetectorP23 - 24Multi-CutterP14Thermo DetectorP23 - 24Rotary HammerP14 - 15Line LaserP24Rotary Hammer with SDS-MaxP15Point LaserP24Magnetic Drill StandP15Electronic Line LaserP24Dust ExtractorP15 - 16Combi LaserP25Demolition HammerP16Rotation Laser LevelP25Straight GrinderP17Digital InclinometerP25Angle GrinderP17 - 18Angle MeasurerP25Impact WrenchP18TripodP25Stirrer / Mixer DrillP18Telescopic PoleP26Bench GrinderP19Laser ReceiverP26Bench GrinderP19Rotation MountP26Circular SawP19High Pressure Washer (Suitable for Home Use)P27Sabre SawP19High Pressure Cleaner (Suitable for Industrial Use)P27Reciprocating SawP19Bosch 110V Power ToolsP28Diamond Wheel CutterP19Carbon Brush GuidelinesP29Dry CutterP19Carbon Brush GuidelinesP2	18 V Battery Pack	P12	Polisher	P21
Charger P12 Hot Air Gun P22 L-BOXX P12 Mini Router / Trimmer P22 12 V / 18 V Starter Kit P12 Wet & Dry Vacuum Cleaner P22 12 V / 18 V Starter Kit P12 Wet & Dry Vacuum Cleaner P22 Drill P12, P14 Cordless Optical Scope P23 Dust Free Solution P13 Laser Rangefinder P23 Impact Drill P14 Detector P23 Multi-Cutter P14 Thermo Detector P23 - 24 Rotary Hammer P14 - 15 Line Laser P24 Rotary Hammer with SDS-Max P15 Point Laser P24 Magnetic Drill Stand P15 Electronic Line Laser P24 Magnetic Drill Stand P15 Electronic Line Laser P25 Demolition Hammer P16 Rotation Laser Level P25 Straight Grinder P17 Digital Inclinometer P25 Straight Grinder P17 - 18 Angle Measuring Rail P26 Shear P18 Teles	ProCore 18 V	P12	Belt Sander	P21
L-BOXX P12 Mini Router / Trimmer P22 12 V / 18 V Starter Kit P12 Wet & Dry Vacuum Cleaner P22 Drill P12, P14 Cordless Optical Scope P23 Dust Free Solution P13 Laser Rangefinder P23 Impact Drill P14 Detector P23 Multi-Cutter P14 Thermo Detector P23 - 24 Rotary Hammer P14 - 15 Line Laser P24 Rotary Hammer with SDS-Max P15 Point Laser P24 Magnetic Drill Stand P15 Electronic Line Laser P24 Dust Extractor P15 - 16 Combi Laser P24 Dust Extractor P15 - 16 Rotation Laser Level P25 Straight Grinder P17 Digital Inclinometer P25 Angle Grinder P17 - 18 Angle Measurer P25 Impact Wrench P18 Tripod P25 Stirrer / Mixer Drill P18 Telescopic Pole P26 Bench Grinder P19 Rotation Mount	36 V Battery Pack	P12	Blower	P21 - 22
12 V / 18 V Starter Kit P12 Wet & Dry Vacuum Cleaner P22 Drill P12, P14 Cordless Optical Scope P23 Dust Free Solution P13 Laser Rangefinder P23 Impact Drill P14 Detector P23 Multi-Cutter P14 Thermo Detector P23 - 24 Rotary Hammer P14 - 15 Line Laser P24 Rotary Hammer with SDS-Max P15 Point Laser P24 Magnetic Drill Stand P15 Electronic Line Laser P24 Dust Extractor P15 - 16 Combi Laser P25 Demolition Hammer P16 Rotation Laser Level P25 Straight Grinder P17 Digital Inclinometer P25 Angle Grinder P17 - 18 Angle Measurer P25 Impact Wrench P18 Tripod P25 Stirrer / Mixer Drill P18 Telescopic Pole P26 Bench Grinder P19 Laser Receiver P26 Marble Cutter P19 High Pressure Washer (Suita	Charger	P12	Hot Air Gun	P22
DrillP12, P14Cordless Optical ScopeP23Dust Free SolutionP13Laser RangefinderP23Impact DrillP14DetectorP23Multi-CutterP14Thermo DetectorP23 - 24Rotary HammerP14 - 15Line LaserP24Rotary Hammer with SDS-MaxP15Point LaserP24Magnetic Drill StandP15Electronic Line LaserP24Dust ExtractorP15 - 16Combi LaserP25Demolition HammerP16Rotation Laser LevelP25Straight GrinderP17Digital InclinometerP25Angle GrinderP17 - 18Angle MeasurerP25Impact WrenchP18TripodP25Stirrer / Mixer DrillP18Measuring RailP26ShearP18Telescopic PoleP26Bench GrinderP19Laser ReceiverP26Marble CutterP19Rotation MountP26Circular SawP19Universal HolderP26NibblerP19High Pressure Cleaner (Suitable for Home Use)P27Sabre SawP19High Pressure Cleaner (Suitable for Industrial Use)P27Reciprocating SawP19Bosch 110V Power ToolsP28Diamond Wheel CutterP19Carbon Brush GuidelinesP29Dry CutterP19WarrantyP30	L-BOXX	P12	Mini Router / Trimmer	P22
Dust Free SolutionP13Laser RangefinderP23Impact DrillP14DetectorP23Multi-CutterP14Thermo DetectorP23 - 24Rotary HammerP14 - 15Line LaserP24Rotary Hammer with SDS-MaxP15Point LaserP24Magnetic Drill StandP15Electronic Line LaserP24Dust ExtractorP15 - 16Combi LaserP25Demolition HammerP16Rotation Laser LevelP25Straight GrinderP17Digital InclinometerP25Angle GrinderP17 - 18Angle MeasurerP25Impact WrenchP18TripodP25Stirrer / Mixer DrillP18Measuring RailP26ShearP18Telescopic PoleP26Bench GrinderP19Laser ReceiverP26Marble CutterP19Rotation MountP26Circular SawP19Universal HolderP26NibblerP19High Pressure Washer (Suitable for Home Use)P27Sabre SawP19High Pressure Cleaner (Suitable for Industrial Use)P27Reciprocating SawP19Bosch 110V Power ToolsP28Diamond Wheel CutterP19Carbon Brush GuidelinesP29Dry CutterP19WarrantyP30	12 V / 18 V Starter Kit	P12	Wet & Dry Vacuum Cleaner	P22
Impact DrillP14DetectorP23Multi-CutterP14Thermo DetectorP23 - 24Rotary HammerP14 - 15Line LaserP24Rotary Hammer with SDS-MaxP15Point LaserP24Magnetic Drill StandP15Electronic Line LaserP24Dust ExtractorP15 - 16Combi LaserP25Demolition HammerP16Rotation Laser LevelP25Straight GrinderP17Digital InclinometerP25Angle GrinderP17 - 18Angle MeasurerP25Impact WrenchP18TripodP25Stirrer / Mixer DrillP18Measuring RailP26ShearP18Telescopic PoleP26Bench GrinderP19Laser ReceiverP26Marble CutterP19Rotation MountP26Circular SawP19Universal HolderP26NibblerP19High Pressure Washer (Suitable for Home Use)P27Sabre SawP19High Pressure Cleaner (Suitable for Industrial Use)P27Reciprocating SawP19Bosch 110V Power ToolsP28Diamond Wheel CutterP19Carbon Brush GuidelinesP29Dry CutterP19WarrantyP30	Drill	P12, P14	Cordless Optical Scope	P23
Multi-CutterP14Thermo DetectorP23 - 24Rotary HammerP14 - 15Line LaserP24Rotary Hammer with SDS-MaxP15Point LaserP24Magnetic Drill StandP15Electronic Line LaserP24Dust ExtractorP15 - 16Combi LaserP25Demolition HammerP16Rotation Laser LevelP25Straight GrinderP17Digital InclinometerP25Angle GrinderP17 - 18Angle MeasurerP25Impact WrenchP18TripodP25Stirrer / Mixer DrillP18Measuring RailP26ShearP18Telescopic PoleP26Bench GrinderP19Laser ReceiverP26Marble CutterP19Rotation MountP26Circular SawP19Universal HolderP26NibblerP19High Pressure Washer (Suitable for Home Use)P27Sabre SawP19High Pressure Cleaner (Suitable for Industrial Use)P27Reciprocating SawP19Bosch 110V Power ToolsP28Diamond Wheel CutterP19Carbon Brush GuidelinesP29Dry CutterP19WarrantyP30	Dust Free Solution	P13	Laser Rangefinder	P23
Rotary HammerP14 - 15Line LaserP24Rotary Hammer with SDS-MaxP15Point LaserP24Magnetic Drill StandP15Electronic Line LaserP24Dust ExtractorP15 - 16Combi LaserP25Demolition HammerP16Rotation Laser LevelP25Straight GrinderP17Digital InclinometerP25Angle GrinderP17 - 18Angle MeasurerP25Impact WrenchP18TripodP25Stirrer / Mixer DrillP18Measuring RailP26ShearP18Telescopic PoleP26Bench GrinderP19Laser ReceiverP26Marble CutterP19Rotation MountP26Circular SawP19Universal HolderP26NibblerP19High Pressure Washer (Suitable for Industrial Use)P27Sabre SawP19High Pressure Cleaner (Suitable for Industrial Use)P27Reciprocating SawP19Bosch 110V Power ToolsP28Diamond Wheel CutterP19Carbon Brush GuidelinesP29Dry CutterP19WarrantyP30	Impact Drill	P14	Detector	P23
Rotary Hammer with SDS-Max P15 Point Laser P24 Magnetic Drill Stand P15 Electronic Line Laser P24 Dust Extractor P15 - 16 Combi Laser P25 Demolition Hammer P16 Rotation Laser Level P25 Straight Grinder P17 Digital Inclinometer P25 Angle Grinder P17 - 18 Angle Measurer P25 Impact Wrench P18 Tripod P25 Stirrer / Mixer Drill P18 Measuring Rail P26 Shear P18 Telescopic Pole P26 Bench Grinder P19 Laser Receiver P26 Marble Cutter P19 Rotation Mount P26 Circular Saw P19 Universal Holder P26 Nibbler P19 High Pressure Washer (Suitable for Industrial Use) P27 Reciprocating Saw P19 Bosch 110V Power Tools P28 Diamond Wheel Cutter P19 Carbon Brush Guidelines P29 Dry Cutter P19 Warranty P30	Multi-Cutter	P14	Thermo Detector	P23 - 24
Magnetic Drill StandP15Electronic Line LaserP24Dust ExtractorP15 - 16Combi LaserP25Demolition HammerP16Rotation Laser LevelP25Straight GrinderP17Digital InclinometerP25Angle GrinderP17 - 18Angle MeasurerP25Impact WrenchP18TripodP25Stirrer / Mixer DrillP18Measuring RailP26ShearP18Telescopic PoleP26Bench GrinderP19Laser ReceiverP26Marble CutterP19Rotation MountP26Circular SawP19Universal HolderP26NibblerP19High Pressure Washer (Suitable for Home Use)P27Sabre SawP19High Pressure Cleaner (Suitable for Industrial Use)P27Reciprocating SawP19Bosch 110V Power ToolsP28Diamond Wheel CutterP19Carbon Brush GuidelinesP29Dry CutterP19WarrantyP30	Rotary Hammer	P14 - 15	Line Laser	P24
Dust Extractor P15 - 16 Combi Laser P25 Demolition Hammer P16 Rotation Laser Level P25 Straight Grinder P17 Digital Inclinometer P25 Angle Grinder P17 - 18 Angle Measurer P25 Impact Wrench P18 Tripod P25 Stirrer / Mixer Drill P18 Measuring Rail P26 Shear P18 Telescopic Pole P26 Bench Grinder P19 Laser Receiver P26 Marble Cutter P19 Rotation Mount P26 Circular Saw P19 Universal Holder P26 Nibbler P19 High Pressure Washer (Suitable for Home Use) P27 Sabre Saw P19 Bosch 110V Power Tools P28 Diamond Wheel Cutter P19 Carbon Brush Guidelines P29 Dry Cutter P19 Warranty P30	Rotary Hammer with SDS-Max	P15	Point Laser	P24
Demolition HammerP16Rotation Laser LevelP25Straight GrinderP17Digital InclinometerP25Angle GrinderP17 - 18Angle MeasurerP25Impact WrenchP18TripodP25Stirrer / Mixer DrillP18Measuring RailP26ShearP18Telescopic PoleP26Bench GrinderP19Laser ReceiverP26Marble CutterP19Rotation MountP26Circular SawP19Universal HolderP26NibblerP19High Pressure Washer (Suitable for Home Use)P27Sabre SawP19High Pressure Cleaner (Suitable for Industrial Use)P27Reciprocating SawP19Bosch 110V Power ToolsP28Diamond Wheel CutterP19Carbon Brush GuidelinesP29Dry CutterP19WarrantyP30	Magnetic Drill Stand	P15	Electronic Line Laser	P24
Straight Grinder P17 Digital Inclinometer P25 Angle Grinder P17 - 18 Angle Measurer P25 Impact Wrench P18 Tripod P25 Stirrer / Mixer Drill P18 Measuring Rail P26 Shear P18 Telescopic Pole P26 Bench Grinder P19 Laser Receiver P26 Marble Cutter P19 Rotation Mount P26 Circular Saw P19 Universal Holder P26 Nibbler P19 High Pressure Washer (Suitable for Home Use) P27 Sabre Saw P19 Bosch 110V Power Tools P28 Diamond Wheel Cutter P19 Carbon Brush Guidelines P29 Dry Cutter P19 Warranty P30	Dust Extractor	P15 - 16	Combi Laser	P25
Angle GrinderP17 - 18Angle MeasurerP25Impact WrenchP18TripodP25Stirrer / Mixer DrillP18Measuring RailP26ShearP18Telescopic PoleP26Bench GrinderP19Laser ReceiverP26Marble CutterP19Rotation MountP26Circular SawP19Universal HolderP26NibblerP19High Pressure Washer (Suitable for Home Use)P27Sabre SawP19High Pressure Cleaner (Suitable for Industrial Use)P27Reciprocating SawP19Bosch 110V Power ToolsP28Diamond Wheel CutterP19Carbon Brush GuidelinesP29Dry CutterP19WarrantyP30	Demolition Hammer	P16	Rotation Laser Level	P25
Impact WrenchP18TripodP25Stirrer / Mixer DrillP18Measuring RailP26ShearP18Telescopic PoleP26Bench GrinderP19Laser ReceiverP26Marble CutterP19Rotation MountP26Circular SawP19Universal HolderP26NibblerP19High Pressure Washer (Suitable for Home Use)P27Sabre SawP19High Pressure Cleaner (Suitable for Industrial Use)P27Reciprocating SawP19Bosch 110V Power ToolsP28Diamond Wheel CutterP19Carbon Brush GuidelinesP29Dry CutterP19WarrantyP30	Straight Grinder	P17	Digital Inclinometer	P25
Stirrer / Mixer DrillP18Measuring RailP26ShearP18Telescopic PoleP26Bench GrinderP19Laser ReceiverP26Marble CutterP19Rotation MountP26Circular SawP19Universal HolderP26NibblerP19High Pressure Washer (Suitable for Home Use)P27Sabre SawP19High Pressure Cleaner (Suitable for Industrial Use)P27Reciprocating SawP19Bosch 110V Power ToolsP28Diamond Wheel CutterP19Carbon Brush GuidelinesP29Dry CutterP19WarrantyP30	Angle Grinder	P17 - 18	Angle Measurer	P25
ShearP18Telescopic PoleP26Bench GrinderP19Laser ReceiverP26Marble CutterP19Rotation MountP26Circular SawP19Universal HolderP26NibblerP19High Pressure Washer (Suitable for Home Use)P27Sabre SawP19High Pressure Cleaner (Suitable for Industrial Use)P27Reciprocating SawP19Bosch 110V Power ToolsP28Diamond Wheel CutterP19Carbon Brush GuidelinesP29Dry CutterP19WarrantyP30	Impact Wrench	P18	Tripod	P25
Bench GrinderP19Laser ReceiverP26Marble CutterP19Rotation MountP26Circular SawP19Universal HolderP26NibblerP19High Pressure Washer (Suitable for Home Use)P27Sabre SawP19High Pressure Cleaner (Suitable for Industrial Use)P27Reciprocating SawP19Bosch 110V Power ToolsP28Diamond Wheel CutterP19Carbon Brush GuidelinesP29Dry CutterP19WarrantyP30	Stirrer / Mixer Drill	P18	Measuring Rail	P26
Marble CutterP19Rotation MountP26Circular SawP19Universal HolderP26NibblerP19High Pressure Washer (Suitable for Home Use)P27Sabre SawP19High Pressure Cleaner (Suitable for Industrial Use)P27Reciprocating SawP19Bosch 110V Power ToolsP28Diamond Wheel CutterP19Carbon Brush GuidelinesP29Dry CutterP19WarrantyP30	Shear	P18	Telescopic Pole	P26
Circular SawP19Universal HolderP26NibblerP19High Pressure Washer (Suitable for Home Use)P27Sabre SawP19High Pressure Cleaner (Suitable for Industrial Use)P27Reciprocating SawP19Bosch 110V Power ToolsP28Diamond Wheel CutterP19Carbon Brush GuidelinesP29Dry CutterP19WarrantyP30	Bench Grinder	P19	Laser Receiver	P26
NibblerP19High Pressure Washer (Suitable for Home Use)P27Sabre SawP19High Pressure Cleaner (Suitable for Industrial Use)P27Reciprocating SawP19Bosch 110V Power ToolsP28Diamond Wheel CutterP19Carbon Brush GuidelinesP29Dry CutterP19WarrantyP30	Marble Cutter	P19	Rotation Mount	P26
Sabre SawP19High Pressure Cleaner (Suitable for Industrial Use)P27Reciprocating SawP19Bosch 110V Power ToolsP28Diamond Wheel CutterP19Carbon Brush GuidelinesP29Dry CutterP19WarrantyP30	Circular Saw	P19	Universal Holder	P26
Reciprocating SawP19Bosch 110V Power ToolsP28Diamond Wheel CutterP19Carbon Brush GuidelinesP29Dry CutterP19WarrantyP30	Nibbler	P19	High Pressure Washer (Suitable for Home Use)	P27
Diamond Wheel Cutter P19 Carbon Brush Guidelines P29 Dry Cutter P19 Warranty P30	Sabre Saw	P19	High Pressure Cleaner (Suitable for Industrial Use)	P27
Dry Cutter P19 Warranty P30	Reciprocating Saw	P19	Bosch 110V Power Tools	P28
	Diamond Wheel Cutter	P19	Carbon Brush Guidelines	P29
Jigsaw P20	Dry Cutter	P19	Warranty	P30
	Jigsaw	P20		



All tools comes with **Full Warranty***! Includes Wear & Tear Parts! **FREE** Repair Costs!!



Bosch Heavy Duty Power Tools are entitled to 1 year Full Warranty, excluding batteries and chargers which are entitled to 6 months warranty. Full Warranty is exclusively available at Powerwell Service Centre only.

Bosch reserves the right to amend the terms & conditions or withdraw the promotion at its sole discretion without prior notice.

CO	RDLESS HEAVY DUTY M	ODELS
GAS 12 V-LI (Bare Unit Only)	GDX 18 V-LI (Bare Unit Only)	GSR 12-2-LI
GAS 18 V-1 (Bare Unit Only)	GGS 18 V-LI (Bare Unit Only)	GSR 12-15 FC
GAS 18 V-10 L (Bare Unit Only)	GKM 18 V-LI (Bare Unit Only)	GSR 14.4-2-LI
GBH 36 V-LI Plus	GKS 12 V-LI (Bare Unit Only)	GSR 18 V-EC
GBH 36 V-EC Compact	GKS 18 V-LI (Bare Unit Only)	GSR 18 V 50
GBH 18 V-EC	GOP 18 V-28 (Bare Unit Only)	GSR 36 VE-2-LI
GBH 18 V-26 (Bare Unit Only)	GSA 12 V-LI (Bare Unit Only)	GSS 18 V-LI (Bare Unit Only)
GBH 18 V-26 + GDE 18 V-16	GSA 18 V-32 (Bare Unit Only)	GST 12 V-LI (Bare Unit Only)
GBL 18 V-120 (Bare Unit Only)	GSA 36 V-LI	GST 18 V-LI (Bare Unit Only)
GCB 18 V-LI (Bare Unit Only)	GSB 12 V-30	GUS 12 V-LI
GDR 12 V-EC	GSB 18 V-EC (Bare Unit Only)	GWS 12-76 V-EC (Bare Unit Only)
GDR 12-LI	GSB 18-2-LI	GWS 18 V-LI (Bare Unit Only)
GDS 18 V-EC	GSB 18 V 50	GWS 18 V-10
GDS 18 V-LI HT	GSR 12 V-30	
GDX 18 V-EC	GSR 12 V-EC	

CORDED HEAVY DUTY MODELS			
GAS 12-125 L	GCM 10 S	GSH 11 VC	
GAS 15 / 15 PS	GCO 14-24 J (Soft Start)	GSH 16-30	
GBG 35-15	GCO 2000 (Only available in 110V)	GSH 27 VC	
GBG 60-20	GDM 13-34 (Also available in 110V)	GSH 5 (SDS MAX)	
GBH 2-23 REA	GDS 18 E (Also available in 110V)	GSH 5 CE	
GBH 2-24 RE / DRE	GDS 30	GSH 9 VC	
GBH 2-26 DFR	GEX 125-1 AE	GSS 280 AE	
GBH 2-26 DRE	GGS 28 C	GSS 280 AVE (Indent)	
GBH 2-26 RE (Also available in 110V)	GGS 28 LC (Also available in 110V)	GST 25 M (Also available in 110V)	
GBH 2-28 DFV	GGS 6 S	GST 80 PBE	
GBH 3-28 DFR	GHO 10-82 (Also available in 110V)	GTS 10 J	
GBH 4-32 DFR	GHG 18-60	GWS 750-100	
GBH 5-40 D (Also available in 110V)	GHG 20-63 Kit	GWS 9-100 P	
GBH 8-45 D (Also available in 110V)	GMR 1	GWS 900-100	
GBL 800 E (Also available in 110V)	GNA 2.0	GWS 900-100 S	
GBL 82-270	GPO 12 CE	GWS 11-125 P	
GBM 10 RE	GOP 30-28	GWS 12-125 CI (Only available in 110V)	
GBM 13 HRE 'High Torque'	GRW 12 E	GWS 13-125 CI	
GBM 13 RE	GSA 1100 E (Also available in 110V)	GWS 14-125	
GBM 16-2 RE	GSA 120	GWS 17-125 CI	
GBM 23-2 E	GSB 13 RE	GWS 17-150 CI	
GBM 32-4	GSB 16 RE (Also available in 110V)	GWS 18-125 L	
GBS 75 A	GSB 20-2 RE	GWS 18-150 L	
GBM 50-2	GSB 21-2 RCT	GWS 20-180 (Also available in 110V)	
GCD 12 JL	GSC 2.8	GWS 20-230	
GCM 10 MX	GSG 300		
GCM 12 GDL	GSH 11 E		



The **Freedom** Concept

The freedom concept provides the freedom to choose cordless tools, batteries, chargers, and carrying cases exactly according to your needs. You are now free to choose.



Bosch Lithium-Ion Cordless Tools Range












Kick Back Stop detects sudden movements and stop tool rotation





ETP protects your tool from Rain & Dust





CHOOSE YOUR **OWN COMBINATION**









GERS L-BO











EMP protects the motor against overload and automatically shuts it down in case of stalling





2 X Lifetime up to 30% more runtime



EC Brushless MotorNo brush sparking due to electrical switch by electrics



DC MotorBrush sparking at every mechanical switch operation



ECP prevents your battery from deep discharge, overheating, overload





Super Hero 6.0Ah 18V Cordless Sets



A new dimension of power

It's in your hands. Bosch Professional.



ProCORE18V 4.0Ah All the power of a standard battery

- not its weight.

ProCORE18V 8.0Ah

The perfect balance between weight and power - with up to 1,600W corded power.

ProCORE18V 12.0Ah Maximum performance and runtime.

When other batteries cannot handle the heat and switch off, ProCORE18V powers through.



Removes more material in 2 minutes.



+70%

More holes per charge.



+151%

More holes per charge.

3.6 V Li-lon

GSR 3,6 V-LI BitDrive **Cordless Screwdriver**











Capacity

Max. Screw Dia.	: 5 mm
Max. Torque	: 4.5 Nm
No-load Speed	: 210 rpm
Battery Voltage	: 3.6 V / 1.5 Ah
Charging Time	: 4 hours
Weight	: 0.5 kg

GSR 3.6 V-LI ProDrive Cordless Screwdriver







Capacity

Max. Screw Dia.	: 5 mm
Max. Torque	: 7 Nm
No-load Speed	: 0 - 250 rpm
Battery Voltage	: 3.6 V / 1.3 Ah
Weight	: 0.5 kg

Bosch GO 2 Cordless Screwdriver











Capacity

No-load Speed	: 360 rpm
Torque (Hard / Sof	t):5/2.5 Nm
Max. Screw Diame	ter : 5 mm
Electronic Brake	: Yes
Tool Holder	: ¼" Inter HEX
Smart Stop	: Yes
Charging Port	: Micro USB
Battery Voltage	: 3.6 V / 1.5 Ah
Weight	: 0.31 kg

Bosch GO 2 Kit (included Cable, 33x Bits Cordless Screwdriver)





12 V Li-Ion

GSB 120-LI Cordless Impact Drill Driver



Сарасіту	
Drilling Dia. In Steel	: 6 mm
In Wood	: 19 mm
In Masonr	y:8 mm
Max. Torque (Hard / Soft	t joint): 28 / 11 Nm
Max. Screw Dia.	: 7 mm
No-load Speed	: 0 - 400 / 1,300 rpm
Battery Voltage	: 12 V / 1.5 Ah
Weight	: 1.1 kg

Spare Parts

Switch	2 609 125 169
Chuck	2 609 111 312
Gear Box	1 600 A00 DM7
Motor	2 609 199 258

GSR 120-LI Cordless Drill / Screwdriver



Capacity

Drilling Dia. In Steel	: 10 mm
In Wood	: 20 mm
Max. Torque (Hard / S	Soft joint): 30 / 13 Nm
Max. Screw Dia.	: 7 mm
No-load Speed	: 0 - 380 / 1,300 rpn
Battery Voltage	: 12 V / 1.5 Ah
Weight	: 1.0 kg

Spare Parts

Switch	2 609 125 169
Motor	2 609 199 258
Chuck	2 609 111 312
Gear Box	2 609 199 786

GKS 12 V-LI (Bare Unit Only) **Cordless Circular Saw**





Capacity
No lood Co

No-load Speed	: 1,400 rpm
Depth of Cut - 90°	: 26.5 mm
Bore Diameter	: 15 mm
Max. Bevel	: 45°
Weight	: 1.4 kg

GOP 12 V-28 (Bare Unit Only) Cordless Multi-Cutter





Capacity

: 1.4°
: 5,000 - 20,000 rpm
: 12 V / 2.0 Ah
: 1.0 kg

Spare Parts

Suction Nozzle	1 619 P11 537
Parallel-Guide	1 619 P11 536

Spare Parts

Screw	2 609 110 797
Motor	2 609 199 180

GWS 12-76 V-EC (Bare Unit Only) **Cordless Angle Grinder**





Capacity

No-load Speed	: 19,500 rpm
Battery Voltage	: 12 V
Grinding Spindle Thread	: M5
Bore Size, Diameter	: 10 mm
Weight	: 0.9 kg

GST 12 V-LI (Bare Unit Only) Cordless Jigsaw





Capacity

No-load Stroke Rate	: 1,500 - 2,800 spm
Stroke Length	: 18 mm
Cutting Capacity:	
- in Wood	: 70 mm
- in Aluminium	: 3 mm
- in Non-alloy Steel	: 3 mm
Weight	: 1.5 kg

Spare Parts

Motor 1 619 D10 586 Nozzle 1 619 P10 585

GAS 12 V-LI (Bare Unit Only) **Cordless Vacuum Cleaner**





Capacity	
Filter Surface	: 408 cm ²
Max. Airflow	: 12 I /sec
Max. Ventilaling Pressure	: 45 mbar
Battery Voltage	: 12 V
Weight	: 0.9 kg

Spare Parts

Filter 1 600 A00 2PS Nozzle 1 600 A00 2PP

GDR 120-LI Cordless Impact Driver





Capacity

Max. Iorque	: 100 Nm
No-load Speed	: 0 - 1,300 / 2,600 rpm
Rated Impact Rate	: 2,800 - 3,300 bpm
Bit Holder	: 1/4" internal hexagon
Battery Voltage	: 12 V / 1.5 Ah
Weight	: 1.05 kg

12 V Li-lon

GDR 12-LI Cordless Impact Driver





Capacity	_
Tool Holder System	: 1/4" Hex (6.35mm)
No-load Speed	: 0 - 2,600 rpm
Impact Rate	: 0 - 3,100 bpm
Max. Torque	: 105 Nm
Voltage	: 12 V / 2.0 Ah
Weight	: 0.96 kg

Spare Parts

Motor 2 609 199 281 Electronic Module 1 607 233 5DD

GDR 12 V-EC Cordless Impact Driver





oubacit

HEAV)

Cupacity		
Tool Holder System	:	1/4" Hex (6.35 mm)
No-load Speed	:	0 - 1,200 / 2,600 rpm
Impact Rate	:	0 - 2,700 / 3,100 bpm
Max. Torque	:	110 Nm
Battery Voltage	:	12 V / 2.0 Ah
Woight		0.95 kg

Spare Parts

Electronic Module 1 607 233 581 Brushless DC Motor 2 609 199 661

GSA 12 V-LI (Bare Unit Only) **Cordless Sabre Saw**







Capacity	
Stroke Speed	: 0 - 3,000 min
Stroke Length	: 14.5 mm
Pipe Diameter	: 50 mm
Wood	: 65 mm
Weight	: 1.2 kg

Spare Parts

Motor 1 619 P08 652 Electronic Module 1 619 P08 618

GSR 12-2-LI **Cordless Drill / Screwdriver**





Capacity	
Drilling Dia. In Steel	: 10 mm
In Wood	: 19 mm
Max. Torque	: 30 Nm
No-load Speed	: 0 - 350 / 1,300 rpm
Battery Voltage	: 12 V / 2.0 Ah
Weight	. 0.95 kg

Spare Parts

Motor	2 609 199 258
Electronic Module	1 607 233 485
Gear Box	2 609 199 786
Chuck	2 609 111 312

GSR 12 V-EC Cordless Drill / Screwdriver





Capacity

Drilling Dia.: In Steel	: 10 mm
In Wood	: 25 mm
Max. Torque (hard/soft)	: 20 / 18 Nm
No-load Speed	: 0 - 400 / 1,300 rpm
Battery Voltage	: 12 V / 2.0 Ah
Chuck Capacity	: 10 mm
Weight	: 0.9 kg

Spare Parts

Electronic Module	1 607 233 568
Motor	2 609 199 654
Chuck	2 609 111 562

GSR 12V-30 Cordless Drill / Driver



Capacity

No-load Speed	: 0 - 420 / 1,600 rpm
Torque (Hard / Soft)	: 17 / 30 Nm
Drilling in Wood / Steel	l: 20 / 8 mm
Battery Voltage	: 12 V / 2.0 Ah
Weight	: 0.82 kg

GSB 12V-30 Cordless Impact Drill



Capacity

No-load Speed	: 0 - 420 / 1,600 rpm
Torque (Hard / Soft)	: 17 / 30 Nm
Drilling in Wood / Stee	el: 20 / 8 mm
Battery Voltage	: 12 V / 2.0 Ah
Weight	: 0.82 kg

GUS 12V-LI (Bare Unit Only) Cordless Universal Shear





Capacity

No-load Stroke Rate	: 700 spm
Charging Time	: 45 mins
Weight	: 1.0 kg

Spare Parts

1 619 PA2 338 Upper Blade 1 607 000 751 DC Motor

GSR 12-15 FC Cordless Drill / Driver



Capacity

Drilling Dia.: In Steel	: 10 mm	
In Wood	: 19 mm	
Max. Torque (hard/soft)	: 30 / 15 Nm	
No-load Speed	: 0 - 400 / 1,300 rpn	n
Battery Voltage	: 12 V / 2.0 Ah	
Chuck Capacity	: 10 mm	
Weight	: 0.6 kg	

14.4 V Li-lon

GDR 1440-LI Cordless Impact Driver



Capacity

Tool Holder System	: 1/4" Hex (6.35 mm)
No-load Speed	: 0 - 2,900 rpm
Impact Rate	: 0 - 3,200 bpm
Max. Torque	: 130 Nm
Battery Voltage	: 14.4 V / 1.5 Ah
Weight	: 1.2 kg

Spare Parts

Motor 2 609 199 419 Coupling Half 2 609 199 319

GSR 14.4-2-LI Cordless Drill / Screwdriver



Capacity

Drilling Dia.: In Stee	I : 10 mm	
In Wood: 25 mm		
Max. Torque (Hard /	Soft joint): 38 / 16 Nm	
No-load Speed	: 0 - 400 / 1,250 rpm	
Battery Voltage	: 14.4 V / 2.0 Ah	
Weight	: 1.3 kg	

Spare Parts

-	
Motor	2 609 199 591
Electronic Module	1 607 233 543
Gear Box	2 609 199 786
Chuck	2 609 111 562

18 V Li-lon

GSR 180-LI Cordless Drill / Driver



Capacity	
Battery Voltage	: 18 V / 1.5 Ah
Chuck Capacity	: 13 mm
No-load Speed (1st gear)	: 0 - 450 rpm
(2nd gear)	: 0 - 1,700 rpm
Torque Settings	: 20+1
Max Screw Dia.	: 10 mm
Max Drilling Wood / Steel	: 35 / 10 mm
Weight	: 1.0 kg

Spare Parts

1 607 000 CZ1 Carbon Brush 1 607 022 66N Motor

18 V Li-Ion

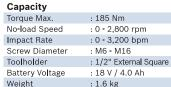
GDS 18 V-EC Cordless Impact Driver











Spare Parts

2 609 199 548 Motor Electronic Module 1 607 233 470

GDS 18 V-LI HT **Cordless Impact Wrench**





Oupacity	
Torque Max.	: 650 Nm
No-load Speed	: 0 - 1,900 rpm
Impact Rate	: 0 - 2,100 bpm
Screw Diameter	: M12 - M20
Toolholder	: 1/2" External Square
Battery Voltage	: 18 V / 5.0 Ah
Weight	: 3.0 kg

Spare Parts

2 610 943 875 Motor Coupling Half 2 610 943 880 Electronic Module 2 610 016 810

GDX 180-LI Cordless Impact Wrench/Driver





Capacity	
Tool Holder	: Hex & Square
No-load Speed	: 0 - 2,800 rpm
Impact Rate	: 0 - 3,600 bpm
Max. Torque	: 180 Nm
Screw Diameter	: M6 - M16
Battery Voltage	: 18 V / 2.0 Ah
Weight	: 1.45 kg

GDX 18 V-LI (Bare Unit Only) **Cordless Impact Wrench/Driver**



Capacity	
Tool Holder	: Hex & Square
No-load Speed	: 0 - 2,800 rpm
Impact Rate	: 0 - 3,200 bpm
Max. Torque	: 160 / 180 Nm
Weight	: 1.6 / 1.8 kg

Spare Parts

Carbon Brush 2 609 199 169 2 609 199 508 Motor Electronic Module 1 607 233 480

GDX 18 V-EC Cordless Impact Wrench Driver







Tool Holder	: Hex & Square
No-load Speed	: 0-2,800 rpm
Impact Rate	: 0-3,200 bpm
Max. Torque	: 185 Nm
Battery Voltage	: 18 V / 6.0 Ah
Weight	. 1 7 kg

Spare Parts

2 609 199 548 Motor Electronic Module 1 607 233 470

GKM 18 V-LI (Bare Unit Only) **Cordless Metal Circular Saw**







Blade Diameter	: 136 mm
Cutting depth (90°)	: 51 mm
Saw Blade Bore Dia.	: 20 mm
No-load Speed	: 4,250 rpm
Weight	: 2.9 kg

Spare Parts

2 610 034 087 Motor Electronic Assembly 2 610 029 995

GKS 18 V-LI (Bare Unit Only) **Cordless Circular Saw**





(0) Capacity

Blade Diameter	: 165 mm
Max. Cutting Capacities	at 90°: 51 mm
	45°: 40 mm
Saw Blade Bore Dia.	: 20mm
No-load Speed	: 3,900 rpm
Waight	4.1 1.0

Spare Parts

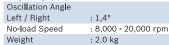
Pole Housing	1 615 100 009
Armature	1 619 P01 902
Carbon Brush	2 610 943 623

GOP 18 V-28 (Bare Unit Only) **Cordless Multi-Cutter**









GSA 18 V-32 (Bare Unit Only) Cordless Sabre Saw









Capacity

Cutting Depth: In Metal	: 175 mm
In Wood	: 230 mm
No-load Stroke Rate	: 0 / 2,500 min
Orbital Action	:0-1-2
Stroke length	: 32 mm
Weight	: 3.5 kg
Battery Voltage	. 18 V

GSB 180-LI Cordless Impact Drill



Capacity

Max Drilling Masonry	: 10 mm
Max Screw Diameter	: 10 mm
Max Drilling Steel / Wood	: 10 mm / 35 mn
Chuck Capacity	: 13 mm
Torque (Hard / Soft)	: 54 / 21 Nm
No-load Speed (1st gear)	: 0 - 450 rpm
(2nd gear)	: 0 - 1,700 rpm
Battery Voltage	: 18 V / 1.5 Ah
Weight	: 1.6 kg

Spare Parts

Carbon Brush 1 607 000 CZ1 1 607 022 66N Motor

GSB 18-2-LI **Cordless Impact Drill**



Drilling Dia.: In Steel	: 10 mm
In Wood	: 29 mm
In Mason	ary: 10 mm
Max. Torque (Hard / S	oft joint): 45 / 19 Nm
No-load Speed	: 0 - 500 / 1,450 rpm
Battery Voltage	: 18 V / 2.0 Ah
Weight	: 1.5 kg

Spare Parts

2 609 199 626 Motor Electronic Module 1 607 233 544 2 609 111 312 Chuck

GSB 18 V-EC (Bare Unit Only) **Cordless Impact Drill / Driver**



Capacity

П

HEAVY

DUTY

Drilling Dia. In Steel / Wood : 13 / 38 mm In Masonary : 13 mm

Max. Torque (hard/Soft) : 50 / 31 Nm No-load Speed : 0 - 600 / 1,900 rpm Chuck Capacity : 13 mm Torque Settings : 20+1 : 25,500 bpm Max. Impact Rate : 1.5 kg Weight

Spare Parts

1 619 P08 583 Stator 2 609 199 671 Rotor

18 V Li-Ion

GSB 18V-50 (Bare Unit Only) Cordless Impact Drill











Drilling Dia. In Steel : 13 mm In Wood : 35 mm

Max. Torque (Hard / Soft joint): 50 / 28 Nm : 0 - 460 / 0 - 1,800 rpm No-load Speed

Max.screw Ø : 10 mm : 18 V / 5.0 Ah Battery Voltage

GSB 18V-50 Set Cordless Impact Drill





GSR 18V-50 (Bare Unit Only) Cordless Drill / Driver







Capacity

Drilling Dia. In Steel	: 13 mm
In Wood	: 35 mm
In Mason	ry: 13 mm
Max. Torque (Hard / S	oft joint) : 50 / 28 Nm
No-load Speed	: 0-460 / 0-1,800 rpm
Max.screw Ø	: 10 mm
Rattery Voltage	· 18 V / 5 0 Ah

GSR 18V-50 Set Cordless Drill / Driver





GSR 18 V-EC **Cordless Drill / Driver**



Capacity Drilling Dia. In Steel : 13 mm

In Wood	l : 38 mm
Max. Torque (Hard /	Soft joint): 60 / 31 Nm
Chuck Capacity	: 13 mm
No-load Speed	: 0 - 600 / 1,900 rpm
Torque Settings	: 20+1
Battery Voltage	: 18 V / 2.0 Ah

Spare Parts

Stator	1 619 P08 583
Rotor	2 609 199 671

GSS 18 V-LI (Bare Unit Only) **Orbital Sander**



Capacity

Stroke Length	: 28 mm
No-load Orbital Stroke Rate	: 22,000 opm
No-load Speed	: 11,000 rpm
Oscillating circuit Diameter	: 1.6 mm
Weight	: 1.0 kg

Spare Parts

Plate	2 609 101 073
Felt	2 609 170 230
Spring	2 609 111 892

GST 18 V-LI (Bare Unit Only) Cordless Jigsaw



Capacity

No-load Stroke Rate	: 2700 spm
Stroke Height	: 23 mm
Cutting Depth In Metal	: 8 mm
In Wood	: 90 mm
Slanted Cuts	: 0 - 45°
Weight Incl. Battery	: 2.4 kg

Spare Parts

Lifting Rod	2 600 780 173
Base Plate	2 601 016 906
Roller Level	2 601 321 077

GWS 18 V-LI (Bare Unit Only) Cordless Angle Grinder







Capacity	
No-load Speed	: 10.000 rpm
Roughing / Cutting Disc,	
Diameter	: 100 mm
Battery Voltage	: 18 V / 3.0 Al
Weight	: 2.3 kg

Spare Parts

HEAVY

Motor	1 617 000 6B0
Electronic Module	1 607 233 340
Switch	2 607 202 071

GAS 18 V-1 (Bare Unit Only) Cordless Vacuum Cleaner

GWS 18V-10 (Bare Unit Only) Cordless Angle Grinder









Capacity

Max. Output Power: Equivalent to 1000 W : 100 (M10)mm Disc-Ø No-load Speed : 9.000 rpm Grip Circumference: 155 mm

Battery Voltage : 18 V / 8.0Ah ProCORE Weight Without Battery : 2.0 kg

GWS 18V-10 Set Cordless Angle Grinder





GGS 18 V-LI (Bare Unit Only) Cordless Straight Grinder

HEAVY





Capacity

No-load Speed Weight : 1.8 kg



: 2 - 22.000 rpm

Capacity Container Vol. : 700 ml

Max. Underpressure : 6 kPa Max. Airflow : 10 l/sec Speeds : 1 Speed Runtime : 7 min/Ah Weight (w/o batt, w/o AC) : 1.3 kg

Spare Parts

1 617 000 6B0 Motor Electronic Module 1 607 233 340

GAS 18 V-10 L (Bare Unit Only) **Cordless Vacuum Cleaner**







Capacity

Container (gross / Net) : 10 / 6 Litre Max. Underpressure : 9 kPa Max. Airflow : 24 I/sec Filter Surface Area : 2.375 cm² Runtime : 4 min/Ah Weight (w/o batt, w/o AC): 4.7 kg

Wet / Dry Usage

GBL 18 V-120 (Bare Unit Only)







No-load Speed : 17,000 rpm Air Speed, Max : 75 m/s Air Volume : 2.0 m³/min Runtime : Speed I : 9 min / Ah : Speed II: 5 min / Ah

Weight without Cable: 1.1 kg

Spare Parts

Nozzle 1 619 PA9 087

GCB 18 V-LI (Bare Unit Only) **Cordless Band Saw**







Capacity

No-load Speed : 162 m/min Saw Blade Diameter: 733 x 12,7 x 0.5 mm Max. Cutting Depth : 63,5 mm Weight : 3.8 kg

GBH 18 V-EC Cordless Rotary Hammer





Capacity

In Concrete	: 4 - 18 mm
In Steel / Wood	: 13 / 20 mm
Rated Speed	: 0 - 1,400 rpm
Impact Rate	: 0 - 4,550 bpm
Battery Voltage	: 18 V / 3.0 Ah
Weight	· 2 6 kg

Spare Parts

Protection Sleeve 1 617 000 6D3 Electronics Module 1 607 233 376 Hammer Piston 1 618 700 083 O-ring 1 610 210 244

GBH 18 V-26 (Bare Unit Only) **Cordless Rotary Hammer**



Capacity

In Concrete	:	4 - 26 mm
In Steel / Wood	:	13 mm / 30 mm
Rated Speed	:	0 - 890 rpm
Impact Rate	:	0 - 4,350 bpm
Impact Energy	:	2,6 J
Max. Drilling Ø Concrete	:	26 mm
Weight	:	3.6 kg**

GBH 18 V-26 + GDE 18 V-16 Cordless Rotary Hammer + Dust Extractor



Capacity	
In Concrete	: 4 - 26 mm
In Steel / Wood	: 13 mm / 30 mm
Rated Speed	: 0 - 890 rpm
Impact Rate	: 0 - 4,350 bpm
Impact Energy	: 2,6 J
Max. Drilling Ø Concrete	e: 26 mm
Battery Voltage	: 18 V / 6.0 Ah
Weight	: 3.6 kg**

GBH 180-LI Set **Cordless Rotary Hammer**



Capacity

Drilling Capacity	: 20 mm
No-load Speed	: 0 - 1,800 rpm
Impact Rate	: 0 - 4,550 bpm
Impact Energy	: 1.7 J
Mode	: 3
Battery Voltage	: 18 V / 4.0 Ah
Weight (bare tool)	: 2.6 kg

Spare Parts

Electronics Module	1 600 A00 F9H
Jack Shaft	1 619 P14 347
Armature	1 619 P14 346
Hammer Piston	1 618 700 083
O-ring	1 610 210 244

GBH 180-LI (Brushless) Dust Cap Execution Cordless Rotary Hammer



Capacity

Drilling Capacity (on	concrete) : 20 mm
No-load Speed	: 0 - 1,800 rpm
Impact Rate	: 0 - 5,100 bpm
Impact Energy	: 2.0 J
Mode	: 3
Battery Voltage	: 18 V / 4.0 Ah
Weight (bare tool)	: 2.3 kg

36 V Li-Ion

HEAVY

DUTY

*GSR 36 VE-2-LI Cordless Drill Driver



Capacity

Max. Drilling Dia.In Wood: 102 mm In Steel: 16 mm Torque, Max (Hard/Soft): 100 Nm No-load Speed : 0 - 420 / 1,800 rpm Max. Screw Diameter : 12 mm : 36 V / 4.0 Ah Battery Voltage : 3.3 kg Weight

*GSA 36 V-LI **Cordless Sabre Saw**



Capacity

Stroke Length : 28 mm No-load Stroke Rate : 2,400 / 3,000 spm Battery Voltage : 36 V / 2.6 Ah Weight : 4.2 kg

GBH 36 V-LI Plus **Cordless Rotary Hammer**



Capacity

In Concrete	: 4 - 28 mm
In Steel / Wood	: 13 / 30 mm
No-load Speed	: 0 - 940 rpm
Impact Rate	: 0 - 4,200 bpm
Battery Voltage	: 36 V / 4.0 Ah
Weight	: 4.5 kg

Spare Parts

oparo i ai to	
Motor	1 607 022 662
Electronics Module	1 600 A01 1GZ
Tool Holder Eixture	1 617 000 6CB

GBH 36 V-EC Compact Cordless Rotary Hammer



Canacity

Oupacity	
In Concrete	: 4 - 18 mm
In Steel	: 13 mm
In Wood	: 30 mm
Rated Speed	: 0 - 1,500 rpm
Impact Rate	: 0 - 4,850 bpm
Battery Voltage	: 36 V / 2.0 Ah
Weight	: 2.9 kg

Spare Parts

Protection Sleeve	1 617 000 6D3	
Electronics Module	1 607 233 316	
Hammer Piston	1 618 700 083	
O-ring	1 610 210 244	
Jack Shaft	1 617 000 668	

Spare Parts

1 607 022 647 Motor Electronics Module 1 607 233 511 2 609 111 104 Chuck

Spare Parts

Tool Holder 2 610 920 684 Supporting Foot 2 610 935 005





18 V Battery Pack











6.0 Ah





Charger

L-BOXX



L-BOXX 102



12V / 18V Starter Kit

GAL 1830 W + Frame (UK)

GAL 1240 CV (For 10.8 V & 12 V)

18 V 2.0 Ah (2 Batteries)

Charger (AL 1860 CV) + 2 Battery Packs (18 V, 4.0 Ah)



L-BOXX 238







GAL 18V-40 (For 10.8 V to 18 V)



18 V 4.0 Ah (2 Batteries) + GAL 18 V-40 (1 Charger)



*GBM 16-2 RE

2.0 Ah 18 V

GAL 3680 CV (For 14.4 V to 36 V)

L-BOXX 374

18 V 6.0 Ah (2 Batteries) + GAL 1880 (1 Charger)

(1 Charger + 1 Battery)

Drill

GBM 10 RE











Capacity	
Power Input	: 450 W
In Steel	: 10 mm
In Aluminium	: 10 mm
In Wood	: 25 mm
No-load Speed	: 0 - 2,600 rpm
Weight	: 1.3 kg

Spare Faits	
Carbon Brush	2 610 391 290
Switch	2 607 200 623
Chuck	2 608 571 078



Capacity	
Power Input	: 600 W
In Steel	: 13 mm
In Aluminium	: 13 mm
In Wood	: 30 mm
No-load Speed	: 0 - 2,600 rpm
Weight	: 1.65 kg

Spare Parts

Spare I arts	
Carbon Brush	2 610 391 290
Switch	2 607 200 623
Chuck	2 608 572 253





□ | ₩ ↓↓

Capacity	
Power Input	: 550 W
In Steel	: 13 mm
In Aluminium	: 20 mm
In Wood	: 40 mm
No-load Speed	: 0 - 550 rpm
Torque	: 40 Nm
Weight	: 2.1 kg

Spare Parts

Spare I alts	
Carbon Brush	1 607 031 222
Switch	2 607 200 920
Chuck	2 608 572 253

□ ₩ JL

Capacity

- upuoity	
Power Input	: 1,050 W
In Steel	: 16 / 8 mm
In Wood	: 20 / 13 mm
No-load Speed Hi	: 0 - 1,200 rpm
Lo	: 0 - 520 rpm
Weight	: 3.7 kg

Spare Parts

Carbon Brush 3 607 014 012 1 607 200 075 Switch

Drill

*GBM 23-2 E





Capacity

Power Input : 1,150 W In Steel : 23 /13 mm In Wood : 50 / 35 mm No-load Speed Hi : 0 **-** 640 rpm : 0 - 280 rpm Lo Weight : 4.6 kg

Spare Parts

Carbon Brush 3 607 014 012 1 607 200 075

*GBM 32-4





Capacity

Power Input : 1,500 W In Steel : 32 mm In Aluminium : 50 / 70 mm 4 Speed : 210 / 330 / 470 / 740 rpm Weight

GBM 50-2







Capacity

Power Input : 1,200 W No-load Speed : 50 - 255 / 100 - 510 rpm Annular Cutter : Ø50 mm

Max. Twist Drill: Ø23 Max. Thread : M16 Weight : 14.7 kg

GBM 350





Cupacity	
Power Input	: 350 W
In Steel	: 10 mm
In Aluminium	: 13 mm
In Wood	: 20 mm
No-load Speed	: 0 - 2,800 rpm
Weight	: 1.2 kg

Spare Parts

Carbon Brush	1 619 P20 086
Switch	2 607 200 623
Chuck	2 608 571 078

Switch **Impact Drill**

GSB 10 RE (Also Available in 110V)





Capacity

00 W
) mm
mm
) mm
- 2,600 rpm
5 kg

Spare Parts

Carbon Brush	2 610 391 290
Switch	2 607 200 623
Armature	2 609 120 232
Coil	2 604 220 718
Chuck	2 608 571 078

GSB 13 RE





Capacity

Power Input	: 650 W
In Concrete	: 13 mm
In Steel	: 10 mm
In Wood (hard)	: 20 mm
No-load Speed	: 0 - 3,150 rpm
Impact Rate	: 0 - 47,000 bpm
Weight	. 1 6 kg

Spare Parts

Carbon Brush 2 6	10 331 230
Switch 2 60	07 200 623
Chuck 2 60	08 572 253

GSB 16 RE (Also Available in 110V)





Capacity

Power Input	: 750 W
In Concrete	: 16 mm
In Steel	: 12 mm
In Wood (hard)	: 25 mm
No-load Speed	: 0 - 3,250 rpm
Impact Rate	: 0 - 48,500 bpm
Weight	: 1.8 kg

Spare Parts

Carbon Brush	2	610	391	290	
Switch	1	607	200	270	
Chuck	2	608	572	253	

GSB 20-2 RE





Capacity

Power Input	: 800W
In Concrete	: 20 mm
In Steel	: 13 mm
In Wood (hard)	: 40 mm
No-load Speed	: 0 - 1,000 / 3,000 rpm
Impact Rate	: 0 - 16,000 / 48,000 bpm
Weight	: 2.6 kg

Spare Parts

Carbon Brush	1 617 000 525
Switch	1 607 200 270
Chuck	2 608 572 253

*GSB 21-2 RCT





Capacity

Power Input	: 1,300 W
In Concrete	: 22 / 13 mm
In Steel	: 16 / 10 mm
In Wood (hard)	: 40 / 25 mm
No-load Speed	: 0 - 900 / 3,000 rpm
Max. Torque	: 43 - 20.5 Nm
Weight	: 2.8 kg

Spare Parts

Carbon Brush 1 617 000 525 2 607 200 679 Switch

Multi-Cutter

GOP 30-28





Capacity

Power Input	: 300W
Oscillating amplitude	: 2.8° (2 x 1.4°)
No-load Speed	: 8,000 - 20,000 opm
Voltage	: 230 / 240 V
Frequency	: 50 / 60 Hz
Weight	: 1.5 kg

Rotary Hammer

GBH 2-20 RE



Capacity

Power Input	: 600W
In Concrete	: 20 mm
In Steel	: 13 mm
In Wood	: 30 mm
No-load Speed	: 0-1,000 rpm
Impact Rate	: 0 - 4,400 bpm
Weight	: 2.3 kg

Spare Parts

Carbon Brush	1	607	031	222	
Switch	1	617	200	542	
Armature	1	619	P09	818	
Coil	1	619	POS	313	

GBH 2-23 RE (Only available in 110V)



Capacity

Power Input	: 650 W
In Concrete	: 23 mm
In Steel	: 13 mm
In Wood	: 30 mm
No-load Speed	: 0 - 1,000 rpm
Impact Rate	: 0 - 4,400 bpm
Weight	+ 2.3 kg

Carbon Brush	1 617 000 525
Switch	1 617 200 532
Armature	1 617 000 561
Coil	2 604 220 693

Rotary Hammer

GBH 2-23 REA





Capacity

Power Input	: 710 W
In Concrete	: 4 - 23 mm
In Steel	: Up to 13 mm
In Wood	: Up to 30 mm
No-load Speed	: 0 - 1,000 rpm
Impact Rate	: 0 - 4,400 bpm
Weight	: 2.9 / 3.6 kg

Spare Parts

Carbon Brush	1	617	000	525
Switch	1	617	200	532
Filter	1	619	P04	479
Dust Cap	1	619	P06	107
Dust Extractor	1	618	190	01/

GBH 2-24 RE / DRE





Capacity

Power Input	: 790 W
In Steel	: 13 mm
In Wood	: 30 mm
Impact Energy	: 2.7 J
No-load Speed	: 0 - 1,300 rpm
Impact Rate	: 0 - 4,200 bpm
Woight	. 2 8 kg

Spare Parts

Carbon Brush	1 617 000 525
Switch	1 607 200 32D
Armature	1 619 P13 626

GBH 2-26 RE (Also Available in 110V)



Capacity	
Power Input	: 800 W
In Concrete	: 4 - 26 mm
In Steel	: Up to 13 mm
In Wood	: Up to 30 mm
No-load Speed	: 0 - 900 rpm

Impact Rate : 0 - 4,000 bpm Weight : 2.7 kg

Spare Parts

Carbon Brush	1 617 000 515
Switch	1 617 200 532
Armature	1 619 P10 005
Coil	1 61/1 220 127

GBH 2-26 DRE



Capacity	
Power Input	: 800 W
In Concrete	: 4 - 26 mm
In Steel	: Up to 13 mm
In Wood	: Up to 30 mm
No-load Speed	: 0 - 900 rpm
Impact Rate	: 0 - 4,000 bpm
Weight	: 2.7 kg

Carbon Brush	1 617 000 515
Switch	1 617 200 532
Armature	1 619 P10 005

Spare Parts

Carbon Brush 1 617 000 525 Switch 1 617 200 532

GBH 2-26 DFR



Capacity

Power Input	: 800 W
In Concrete	: 4 - 26 mm
In Steel	: Up to 13 mm
In Wood	: Up to 30 mm
No-load Speed	: 0 - 900 rpm
Impact Rate	: 0 - 4,000 bpm
Weight	: 2.9 kg

Spare Parts

HEAVY

Carbon Brush	1 617 000 525
Switch	1 617 200 532
Tool Holder	1 617 000 895

GBH 2-28 DFV



Capacity

Power Input	: 820 W
Impact Energy	: 0 - 3.2 J
In Concrete	: 4 - 28 mm
In Steel	: 13 mm
In Masonry	: 68 mm
No-load Speed	: 0 - 1,300 rpm
Impact Rate	: 0 - 5,100 bpm
Weight	: 2.9 kg

Spare Parts

HEAVY

Carbon Brush	1 617 000 525
Switch	1 617 200 532
Tool Holder	1 617 000 895

GBH 3-28 DFR



Capacity

Power Input	: 800 W
In Concrete	: 28 mm
In Steel	: Up to 13 mm
In Wood	: Up to 30 mm
No-load Speed	: 0 - 900 rpm
Impact Rate	: 0 - 4,000 bpm
Weight	: 3.6 kg

Spare Parts

Carbon Brush	1 617 000 525
Switch	1 617 200 127
Tool Holder	1 617 000 895

GBH 4-32 DFR



Capacity

Power Input	: 900 W
In Concrete	: 32 mm
In Steel	: Up to 13 mm
In Wood	: Up to 32 mm
No-load Speed	: 0 - 760 rpm
Impact Rate	: 0 - 3,600 bpm
Weight	: 4.7 kg

Spare Parts

Carbon Brush	1 614 321 079
Switch	1 617 200 127
Tool Holder	1 617 000 895

Rotary Hammer with SDS-Max

GBH 5-40 D (Also Available in 110V)





Capacity

Power Input	: 1,100 W
Rate Speed	: 170 - 340 rpm
Impact Energy	: 8.5 J
Chisel Positions	: 12
Impact Rate	: 1,500 - 2,900 bpr
Weight	: 6.8 kg

Spare Parts

Carbon Brush	1 617 014 138
Hammer Piston	1 619 P10 765
Armature	1 619 P10 769
Coil	1 619 P08 323

GBH 8-45 D (Also Available in 110V)



Capacity	
Power Input	: 1,500 W
Impact Energy	: 12.5 J
No-load Speed	: 0 - 305 rpm
Impact Rate	: 1,380 - 2,720 bpm
Weight	: 8.2 kg

opare rares	
Carbon Brush	1 617 000 A50
Armature	1 614 010 267
Coil	1 614 220 124

Magnetic Drill Stand

*GMB 32



Capacity

Power Input	: 95 W
Clamping Flange Diameter	: 65 mm
Magnet Retention Force	: 25 kN
Working Length, Z-axis	: 223 mm
Twist Drill Bit Diameter	: 32 mm
Core Cutter Dia.	: 12 - 60 mm
Weight	: 26 kg

Spare	Parts			
Cwitch		2 600	201	E27

Dust Extractor

*GDE 68



Capacity

Drilling Diameter	: max. 68 mm	
Weight	: 0.325 kg	
Suitable for all drilling tools, e.g.		
GBH 4-32 DFR, GBH 5-40 DCE,		
GBH 8-45 DV		

Sealing Profile	1 600 A00 1MJ
Brush Bar	1 600 A00 1MK

*GDE 162

*GDE 16

*GDE Max

GSH 5 (SDS MAX)





Capacity

: max. 162 mm Dri**ll**ing Diameter Weight : 0.5 kg

Suitable for all drilling tools, e.g. GBH 4-32 DFR, GBH 5-40 DCE, **GBH 8-45 DV**

Spare Parts

Sealing Profile 1 600 A00 1MJ 1 600 A00 1NT



Capacity

Drilling Diameter : max. 16 mm Maximum drilling depth : 120 mm : 0.520 kg Weight

Suitable for GBH 2-20 D, GBH 2-24 D / DF, GBH 2400, GBH 2600, GBH 2-26 RE / DRE / DFR, GBH 2-28 DV / DFV, GBH 3-28 DRE / DFR, GBH 18 V-EC, GBH 36 V-LI / VF-LI

Spare Parts

Socket Pipe 1 600 A00 1PZ Elbow 1 600 A00 1JN



Capacity

: 0.750 kg Weight Suitable for GSH 5 CE, GSH 7 VC, GSH 11 VC, GBH 5-40 DCE, GBH 7-46 DE, GBH 8-45 DV, GBH 11 DE

Spare Parts

GSH 500 Gen 2

1 600 A00 1W1 V-Block Index Turning Toolholder 1 600 A00 1R9 Brush Bar 1 600 A00 1LX





Capacity

: 1,100 W Power Input : 2,850 bpm Impact rate : 7.5 J Impact Energy : 27,000 rpm No-load Speed Weight : 5.6 kg

Spare Parts

Carbon Brush 1 617 014 138 Hammer Piston 1 619 P07 775 Armature 1 619 P10 090 Coil 1 619 P05 386

Demolition Hammer

GSH 5X Plus (Also Available in 110V)



Capacity

: 1,025 W Power Input : 2.750 bpm Impact rate Impact Energy : 6.8 J : Hex (17 mm) Tool holder Voltage : 240 V : 50 / 60 Hz Frequency : 5.5 kg Weight

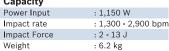
Spare Parts

Carbon Brush 1 617 014 138 Hammer Piston 1 619 P09 703 1 619 P09 019 Switch 1 619 P09 697 Armature 1 619 P08 302 Coil

GSH 5 CE (*Also Available in 110V)



Capacity






: 2.900 bpm Impact rate Impact Energy : 7.8 J : Hex (17 mm) Tool holder No-load Speed : 2,900 rpm Weight : 5.6 kg

GSH 9 VC (Also Available in 110V)









Spare Parts

1 617 014 138 Carbon Brush Armature 1 614 011 098 Stopping Device 1 612 300 036 Indexing Disk 1 610 290 076 Hammer Piston 1 617 000 A00

Spare Parts

Carbon Brush 1 617 000 A50 1 614 010 267 Armature 1 614 220 124 Coil

GSH 11 E (Also Available in 110V)







Power Input	: 1,500 W
Impact rate	: 900 - 1,890 bpm
Impact Force	: 6 - 25 J
Weight	: 10.1 kg

Spare Parts

Carbon Brush	1 617 014 126
Switch	1 617 200 048
Coil	1 607 000 C3V





Capacity

: 1.700 W Power Input : 900-1,700 bpm Impact Rate Impact Force : 23 J Vibration Values Chiselling: 8 m/s2 Voltage : 230 / 240 V : 50 / 60 Hz Frequency : 11.4 kg Weight

Spare Parts

Carbon Brush	1 617 000 A50
Armature	1 614 011 120
Coil	1 604 220 52F









Capacity

Power Input	: 1,750 W
Impact rate	: 1,300 bpm
Impact Force	: 45 J
Weight	: 16.5 kg

Spare Parts

Carbon Brush	1 617 014 126
Hammer Pistor	1 607 000 C3M
Armature	1 614 011 117
Switch	1 607 200 244
Coil	1 604 220 52M





Capacity

: 2,000 W
: 1,000 bpm
: 69 J
: 29.5 kg

Carbon Brush	1 617 000 425
Armature	1 614 011 139

Straight Grinder

GGS 3000 L









*GGS 28 LC (Also Available in 110V)







Capacity

Power Input	: 300 W
Collet	: 6 mm
Diameter (L x H x W)	: 360 x 80 x 80 mm
No-load Speed	: 28,000 rpm
Voltage	: 240 V
Frequency	: 50 / 60 Hz
Weight	: 1.8 kg

Spare Parts

Carbon Brush	1 607 031 223
Armature	1 619 P08 203
Switch	1 607 200 146
Coil	1 619 P09 835

Capacity	
Power Input	: 500 W
No-load Speed	: 33,000 rpm
Max. Collect Capacity	: 8 mm
Diameter (L x H x W)	: 360 x 80 x 80 mm
Voltage	: 240 V
Frequency	: 50 / 60 Hz
Weight	: 1.4 kg

Spare Parts

Carbon Brush	1 607 031 223
Armature	1 619 P08 212
Switch	1 607 014 146
Coil	1 619 P09 888



Capacity

GGS 28 C

Power Input	: 650 W
Max.Collet Diameter	: 8 mm
No-load Speed	: 28,000 rpm
Vo l tage	: 230 / 240 V
Frequency	: 50 / 60 Hz
Weight	: 1.4 kg



Power Input	: 650 W
Max.Collet Diameter	: 8 mm
No-load Speed	: 28,000 rpm
Voltage	: 230 / 240 V
Frequency	: 50 / 60 Hz
Weight	: 1.6 kg

Spare Parts

-	
Carbon Brush	1 607 014 176
Armature	3 607 030 476
Switch	1 607 200 199
Coil	3 607 030 475

Spare Parts

Carbon Brush	1 607 014 176
Armature	3 607 030 476
Switch	1 607 200 199
Coil	3 607 030 475

Angle Grinder

*GGS 6 S



GWS 060



GWS 6-100 (Only available in 110V)









Capacity

Power Input	: 1,200 W
Grinding Points (Diameter)	: Max. 125 m
No-load Speed	: 6,800 rpm
Weight	· 3 9 kg



Power Input	: 670 W
No-load Speed	: 12,000 rpm
Spindle	: M10 / M14
Disc Dia.	: 100 / 115 mm
Weight	: 1.6 kg



Capacity	
Power Input	: 670 W
Grinding / Cutting	
Disc Diameter	: 100 mm
Wire Cup Brush Diameter	: 70 mm
No-load Speed	: 11,000 rpm
Weight	: 1.8 kg



Weight

Capacity Power Input : 750 W No-load Speed : 11,000 rpm Disc Diameter : 100 mm Grip Size : 59 / 54.5 mm Perimeter : 187 mm

: 1.8 kg

Spare I alts	
Carbon Brush	3 607 014 012
Armature	1 604 010 474
Switch	1 607 200 064

Spare Parts

Carbon Brush	1 607 031 223
Armature	1 619 P01 844
Switch	1 607 200 179
Coil	1 619 P12 316

Spare Parts

opuic i ui to	
Carbon Brush	1 607 031 223
Armature	1 604 010 626
Switch	1 607 200 179
Coil	1 604 220 328

Spare Parts

Carbon Brush	1 607 031 223
Armature	1 619 P08 234
Coil	1 619 P08 334

GWS 9-100 P



GWS 900-100







GWS 11-125 P (Only available in 110V)







Canacity

oupuoity	
Power Input	: 900 W
Grinding / Cutting	
Disc Diameter	: 100 mm
Wire Cup Brush Dia.	: 70 mm
No-load Speed	: 11,000 rpm
Weight	: 1.9 kg



Capacity	
Power Input	: 900 W
Grinding / Cutting	
Disc Diameter	: 100 mm
No-load Speed	: 11,000 rpm
Grinding Spindle Thread	: M 10
Weight	: 1.8 kg





Capacity

1 Ovver impac	. 000 **
Grinding / Cutting	
Disc Diameter	: 100 mm
Grinding Spindle Thre	ad : M10
No-load Speed	: 2,800 - 11,000 rpr
Weight	: 1.9 kg



Capacity

Power Input	: 1,100 W
No-load Speed	: 11,500 rpm
Grinding Spindle Thread	: M14
Disc Diameter	: 125 mm
Wire Cup Brush Diameter	: 75 mm
Weight	: 2.2kg

Carbon Brush 1 607 031 223

Angle Grinder

GWS 13-125 CI







- apacity	
Power Input	: 1,300 W
No-load Speed	: 11,500 rpm
Grinding Spindle Thread	: M14
Disc Diameter	: 125 mm
Wire Cup Brush Diameter	: 75 mm
Weight	: 2.3 kg

Spare Parts

Bearing Flange 1 607 000 448 1 607 000 V44

GWS 17-125 CI











Power Input	: 1,700 W
No-load Speed	: 11,500 rpm
Grinding Spindle Thread	: M14
Disc Diameter	: 125 mm
Wire Cup Brush Diameter	: 75 mm
Weight	: 2.4 kg

Spare Parts

Carbon Brush	1 607 000 V37
Bearing Flange	1 607 000 448
Gear Sets	1 600 A00 22W

GWS 17-150 CI













Capacity

Power Input	: 1,700 W
No-load Speed	: 9,300 rpm
Grinding Spindle Thread	: M14
Disc Diameter	: 150 mm
Wire Cup Brush Diameter	: 75 mm
Weight	: 2.4 kg

Spare Parts

Carbon Brush	1 607 000 V37
Bearing Flange	1 607 000 449
Gear Sets	1 607 000 A4P

GWS 18-125 L













- apacity	
Power Input	: 1,800 W
No-load Speed	: 12,000 rpm
Grinding Spindle Thread	: M14
Disc Diameter	: 125 mm
Wire Cup Brush Diameter	: 75 mm
Weight	· 2 5 kg

GWS 18-150 L









GWX 14-125

HEAVY

Capacity

Power Input

No-load Speed Grinding Spindle Thread

Disc Diameter Wire Cup Brush Diameter

Weight

CONSTANT DESCRIPTION OF STANT







Capacity	
Power Input	: 1,800 W
No-load Speed	: 10,000 rpm
Grinding Spindle Thread	: M14
Disc Diameter	: 150 mm
Wire Cup Brush Diameter	: 75 mm
Weight	: 2.6 kg

*GWS 20-180

(Also Available in 110V)





Capacity

Power Input	: 2,000 W
Grinding / Cutting	
Disc Diameter	: 180 mm
Wire Cup Brush Diameter	: 100 mm
No-load Speed	: 8,500 rpm
Weight	: 4.2 kg

Spare Parts

Carbon Brush	1 607 014 171
Armature	1 604 011 252
Coil	1 604 220 380
Switch	1 607 000 967

GWS 20-230







Capacity

Power Input	: 2,000 W
Grinding / Cutting	
Disc Diameter	: 230 mm
Wire Cup Brush Diameter	: 100 mm
No-load Speed	: 6,500 rpm
Weight	: 4.2 kg

Spare Parts

Carbon Brush	1 607 014 171
Armature	1 604 011 252
Coil	1 604 220 380
Switch	1 607 000 967

GWX 9-125 S













Capacity

Power Input	: 900 W	
No-load Speed	: 2,800 - 11,000 rpm	
Switch	: 2-way	
Disc Diameter	: 125 mm	
Wire Cup Brush Diameter: 75 mm		
Weight	: 2.1 kg	

Impact Wrench

*GDS 18 E (Also Available in 110V)



_	ELECTRONIC	9
Сар	acity	

: 1,400 W

: 11,000 rpm

: M14 : 125 mm

: 75 mm

: 2.3 kg

Power Input	: 500 W
Bo l ts KW	: M6 - M18
Torque	: 70 - 250 Nm
No-load Speed	: 500 - 1,300 rpm
Meight	. 3 3 ka

*GDS 30







Power Input	: 920 W
Torque	: 500 - 1,000 Nm
Toolholder	: 1" External square
No-load Speed	: 860 rpm
Weight	: 7.3 kg



Capacity

Power Input	: 920 W
Torque	: 500 - 1,000 Nm
Toolholder	: 1" External square
No-load Speed	: 860 rpm
Weight	: 7.3 kg

Stirrer / Mixer Drill

GRW 12 E







Capacity

Power Input	: 1,200 W
Rated Torque	: 12,0 Nm
Connector Type	: M14 Inside Thread
Max. Paddle Ø	: 140 mm
Incl. Paddle Ø	: 140 mm
No-load Speed	: 0 - 1,000 rpm
Weight	: 5.3 kg

Spare Parts

Carbon Brush	1 607 014 17A
Armature	1 604 010 B1U
Mixer Attachment	3 609 201 036
Coil	1 604 220 225

Spare Parts

Carbon Brush	1 619 PA2 438
Tool Holding Fixture	1 619 PA2 453
Armature	1 619 PA2 436
Coil	1 619 PA2 435

Carbon Brush 3 607 014 012

Shear

*GSC 2.8







Capacity

Power Input	: 500 W
In Steel	: 2.8 mm
In Aluminium	: 3.5 mm
No-load Stroke Rate	: 2,400 rpm
Weight	: 2.7 kg

Spare Parts

Lower Blade 2 608 635 042

Bench Grinder

GBG 35-15







Capacity

Power Input	: 350 W
No-load Speed	: 3,000 rpm
Disc Diameter	: 150 mm
Weight	: 10 kg

GBG 60-20







Capacity

Power Input	: 600 W
No-load Speed	: 3,600 rpm
Disc Diameter	: 200 mm
Weight	: 17 kg

Marble Cutter

GDC 140







Capacity

Power Input	: 1,400 W
Cutting Depth	: 35 mm
Cutting Diameter	: 115 mm
No-load Speed	: 13,200 rpm
Weight	: 2.9 kg

Upper Blade 2 608 635 065

Nibbler

*GNA 2.0







Capacity

Power Input	: 500 W
Mild Steel	: 2.0 mm
Stainless Steel	: 1.0 mm
No-load Speed	: 2,400 Stroke/mir
Weight	: 2.0 kg

Spare Parts

Carbon Brush	1 607 031 228
Die Ho l der	2 608 639 900
Straight & Curve	
Cutting Punch	2 608 639 013

Circular Saw

GKS 140





Capacity

Power Input	:	1,400 W
Cutting depth: In Wood	:	184 mm
Saw Blade Bore Diameter	:	20 mm
No-load Speed	:	6,200 rpm
Base Plate	:	290 x 150 mm
Cutting depth (90°/45°)	:	64 / 45 mm
Weight	:	3.7 kg

GKS 600





Capacity

Power Input	: 1,200 W
No-load Speed	: 5,000 rpm
Disc Diameter	: 165 mm
Cutting depth (90°/45°)	: 55 / 37 mm
Weight	: 3.6 kg

GKS 7000





Capacity

Power Input	: 1,100 W
No-load Speed	: 5,200 rpm
Saw Blade Range	: 187 - 190 mm
Max. Cutting depth	90° / 45°: 65 / 47 mm
Weight	: 3.6 kg

Spare Parts

Carbon Brush	1 619 P10 063
Armature	1 619 P10 062
Coil	1 619 P08 314
Switch	1 619 P09 971

Sabre Saw

GSA 1100 E (*Also Available in 110V)









Capacity

Power Input	: 1,100 W
Cutting depth: In Wood	: 230 mm
In Metal	: 20 mm
No-load Stroke Rate	: 0 - 2,700 spm
Weight	. 3 6 kg

Spare Parts

Carbon Brush	2 610 956 917
Screw	1 619 P05 408
Blade Holder	1 619 PA4 168
Supporting Foot	2 610 956 898

Reciprocating Saw

GSA 120







Capacity	
Power Input	: 1,200 W
Stroke Rate	: 0 - 3,000/min.
Stroke Length	: 29 mm
Blade Change	: SDS
Cutting Depth in Wood	: 220 mm
in Metal	: 20 mm
Woight	. 2 7 kg

Diamond Wheel Cutter

GDM 13-34 (*Also Available in 110V)





Capacity

Power Input	: 1,300 W
Blade Diameter	: 110 mm
Max. Cutting Depth	: 34 mm
Base Plate	: 100 X 190 mm
No-load Speed	: 12,000 rpm
Weight	: 2.8 kg

Spare Parts

Carbon Brush	1 619 P06 304
Armature	1 619 P06 303
Screw	1 619 P00 278
Inner Flange	1 619 P07 057
Outer Flange	1 619 P06 295

Dry Cutter



Capacity

Cupucity		
Power Input	:	2,000 W
Saw Blade Diameter	:	305 mm
Mitre Angles	:	0° - 45°
No-load Speed	:	1,500 rpm
Cutting Capacity (Square)	:	100 X 100 mm
(Round)	:	115 mm
Weight	:	20 kg

Carbon Brush	1 607 014 171
Armature	1 609 B04 679
Coil	1 609 B00 115
Switch	1 609 B05 400

GST 65 (Only available in 110V)







Capacity

Power Input	: 400 W
In Wood	: 65 mm
In Steel	: 3 mm
No-load Stroke Rate	: 3,100 spm
Weight	: 1.7 kg

Spare Parts

Carbon Brush	2 604 321 919
Switch	2 607 200 637
Base Plate	2 601 016 012
Retaining Bracket	2 608 135 901

GST 700





Capacity	
Power Input	: 500 W
In Wood	: 70 mm
In Steel	: 6 mm
No-load Stroke Rate	: 1,450 - 3,200 spn
Weight	: 2.1 kg

GST 80 PBE





Capacity

Power Input	: 580 W
In Wood	: 85 mm
In Steel	: 10 mm
No-load Stroke Rate	: 500 - 3,100 spm
Weight	: 2.4 kg

Spare Parts

Carbon Brush	1 607 031 228
Base Plate	2 601 016 903
Roller Level	2 601 321 902
Lifting Rod	2 600 780 177
Clamp Screw	2 603 400 000

GST 25 M (Also Available in 110V)





Capacity	
Power Input	: 670 W
In Wood	: 80 mm
In Aluminium	: 25 mm
In Steel	: 15 mm
No-load Stroke Rate	: 500 - 2,600 rpm
Weight	: 2.7 kg

Spare Parts

Weight

Carbon Brush	1 607 031 228
Base Plate	1 619 P07 199
Roller Level	1 619 P07 318

Slide Mitre Saw

GCM 10 S



Capacity	
Power Input	: 1,800 W
Blade Size	: 254 mm
Bore Size	: 30 mm
No-load Speed	: 4,700 rpm
Max. Mitre	: 52º L / 62º R
Cutting Capacity	: 87 X 305 mm
Weight	: 21.5 kg

Spare Parts

Carbon Brush	1 609 203 L02
Armature	1 619 P03 776
Coil	1 609 203 J56

Cut off Machine

GCO 220





Capacity

Power Input	: 2,200 W
No-load Speed	: 3,800 rpm
Disc Diameter	: 355 mm
Blade Bore Size	: 25.4 mm
Weight	: 15 kg

GCO 2000 (Only available in 110V)





Capacity

Power Input	: 2,000 W
Blade Diameter	: 355 mm
Max. Cutting Capacities at 90°	: 120 mm
No-load Speed	: 3,500 rpm
Weight	· 15.8 kg

Spare Parts

Carbon Brush	1 607 014 171
Armature	1 609 B03 566
Coil	1 609 B00 129
Switch	1 619 P03 844

GCO 14-24 J (Soft Start)



Capacity

Power Input	: 2,400 W
Saw Blade Diameter	: 355 mm
Saw Blade Bore	: 25.4 mm
No-load Speed	: 3,800 rpm
Voltage	: 230 / 240 V
Weight	: 18.1 kg

Spare Parts

Carbon Brush	1 607 014 171
Armature	1 609 B03 638
Coil	1 609 B00 149

Table Saw

GTS 10 J





Capacity		
Power Input	: 1,800 W	
Saw Blade Diamete	er : 254 mm	
Bevel Setting	: 47° L / 2° R	
Cutting Capacity (F	Right) : 460	
(L	_eft) : 210	
Weight	: 26 kg	

Spare Parts

Carbon Brush	2 610 018 332
Coil	1 609 203 K86
Armature	1 619 P03 278
Switch	2 610 016 997

Compound Mitre Saw

GCM 10 MX



Capacity	
Power Input	: 1,700 W
Blade Size	: 255 mm
Arbour Size	: 25.4 mm
No-load Speed	: 4,800 rpm
Max Mitre	: 45° L / 52° R
Max. Cutting Capacity	: 89 x 89 mm
Weight	: 13.5 kg

Spare Parts

Carbon Brush	1 619 PA7 057
Armature	1 619 PA7 056
Coil	1 619 PA6 835

*GCM 12 GDL



Power Input	: 2,000 W
B l ade Size	: 305 mm
Arbour Size	: 30 mm
No-load Speed	: 3,800 rpm
Max. Mitre	: 52° L / 60° R
Cutting Capacity	: 104 x 341 mm
Weight	: 32.1 kg

Mitre Saw Stand

*T1B



Capacity

Length of work bend	n
without extension	: 1,220 mm
Length of work bend	h
with extension	: 2,630 mm
Weight	: 17 / 22 kg

Table Saw Stand

GTA 600 (0 601 B22 002)



Capacity

Table Height	: 602 mm
Max. Length Extension	
Unfolded	: 450 x 520 (D x L)
Max. Load Capacity	: 60 kg
Weight	. 6 3 kg

Planer

GHO 10-82 (*Also Available in 110V)



Capacity

Power Input

Planing Width

Planing Depth

No-load Speed

Spare Parts

Weight

: 710 W

: 82 mm

: 2.5 kg

: 0 - 3.0 mm

: 16,500 rpm







Capacity	
Power Input	: 650 W
No-load Speed	: 16,500 rpm
Adjustable Chip Thickness	: 0 - 2.6 mm
Adjustable Rebating Depth	: 0 - 9 mm
Diameter (L x H x W): 280:	x 140 x 158 mm
Weight	: 2.8 kg

Spare Parts

Planing Knife 2 609 110 357 V-Be**l**t 2 609 100 410

Foam Cutter

GSG 300





Capacity

Power Input	: 350 W
Cutting Capacity	: 300 mm
No-load Stroke Rate	: 3,200 spm
Weight	: 1.6 kg

Spare Parts

Carbon Brush 1 607 014 17J Base Plate 2 608 000 908 2 607 200 286

Eccentric Sander

GEX 125-1 AE





Capacity

Power Input	: 250 W
Oscillating Circuit	
Diameter	: 2.5 mm
Orbit Rate	: 15,000 - 24,000 opm
Sanding Plate	: 125 mm
No-load Speed	: 7,500 - 12,000 rpm
Weight	: 1.3 kg

Spare Parts

Carbon Brush	2 609 120 199
Switch	1 607 200 190
Dust Container	2 609 199 176
Bearing Flange	2 609 100 862
Backing Pad	2 609 100 900

Orbital Sander

Carbon Brush 1 607 031 222

2 609 100 410

Planing Knife 2 609 110 357

GSS 140





Ca	рa	cit
	P ~	٠.٠.

Power Input	: 220 W
No-load Speed	: 14,000 rpm
Orbital Stroke Rate	: 28,000 opm
Orbit Diameter	: 1.5 mm
Weight	: 1.2 kg

GSS 230





Capacity

Power Input	: 190 W
Orbit Rate	: 24,000 opm
Sanding Plate	: 92 x 182 mm
Weight	· 1 4 kg

*GSS 280 AE





Capacity

Power Input	: 330 W
Oscillating Circuit	
Diameter	: 2.4 mm
Orbit Rate	: 11,000 - 22,000 opm
Sanding Plate	: 114 mm
No-load Speed	: 5,500 - 11,000 rpm
Weight	: 2.6 kg

Spare Parts

Carbon Brush	2 609 120 199
Switch	2 607 200 632
Foam Panel	2 609 100 403

Spare Parts

Carbon Brush 1 607 031 222 Sander Plate 2 608 000 168 2 607 200 260 Switch

GSS 280 AVE (Indent)





Capacity

Power Input	: 350 W
Oscillating Circuit	
Diameter	: 2.4 mm
Orbit Rate	: 16,000 - 22,000 opm
Sanding Plate	: 114 mm
No-load Speed	: 8,000 - 11,000 rpm
Weight	: 2.75 kg

Spare Parts Carbon Brush 1 607 031 222

Polisher GPO 12 CE





Capacity

	Power Input	: 1,250 W
	Polishing Disc Diameter	: 180 mm
	Thread of	
	Polishing Spindle	: M14
	Tool Length	: 450 mm
	No-load Speed	: 750 - 3,000 rpm
	Weight	: 2.5 kg

Spare Parts

Carbon Brush 1 607 014 176 Speed Governor 1 607 233 256 Switch 1 619 P09 841 1 619 P09 115 Armature

GPO 950





Capacity

Power Input	: 950 W
Adaptor Size	: M14 / M16
Rubber Sanding Plate,	
Diameter	: 180 mm
Variable Speed	: 600 - 2,100 rpm
Weight	: 2.3 kg

Belt Sander

GBS 75 A





Capacity

Power Input	: 710 W
No-load Belt Speed	: 300 m/min
Sanding Surface	: 75 x 130 mm
Belt Size	: 75 x 533 mm
Weight	: 3.2 kg

Spare Parts

Carbon Brush 1 607 031 222 2 604 736 010 Belt

Blower

GBL 620







Capacity

Power Input	: 620 W	F
No-load Speed	: 16,000 rpm	N
Air Volume	: 3.5 m³ /min	Δ
Weight	: 1.7 kg	V

GBL 800 E (Also Available in 110V)









Capacity

Power Input	: 800 W
No-load Speed	: 16,000 rpm
Air Volume	: 4.5 m³ /min
Weight	: 1.8 kg

Spare Parts

Carbon Brush	1 604 321 129
Speed Governor	1 607 233 348
Switch	2 607 200 637
Armature	1 604 010 A58
Coil	1 604 220 439

GBL 82-270





Capacity
D

Power Input	: 820 W
No-load Speed	: 0 - 16,000 rpm
Air Vo l ume	: 0 - 4.5 m³ /min
Weight	: 1.8 kg

Hot Air Gun

GHG 18-60





Capacity

Power Input	: 1,800 W
Temperature	: 50 / 400 / 600°C
Air Flow	: 250 / 350 / 500 I/min
Weight	: 0.52 kg

Mini Router / Trimmer

GMR 1







GKF 550









		\sim
Can	acity	
Cap	acity	

Power Input	: 550 W
Collet	: 1/4"
No-load Speed	: 33,000 rpm
Weight	: 1.4 kg

Wet & Dry Vacuum Cleaner

GAS 15 / 15 PS



Capacity

Power Input	: 1,100 W
Container (gross/net)	: 15 / 8 litre
Air F l ow Max.	: 33 l/sec
Max. Vacuum Pressure	: 22 kPa
Weight	: 6 kg

- Semi-automatic filter cleaning system,
- 2 in 1: vacuuming and blowing

HEAVY DUTY



GHG 20-63 Kit (Also Available in 110V)

Power Input	: 2,000 W
Temperature	: 50 - 630°C
Air Flow	: 150 / 300 / 500 I/min
Weight	· 0.65 kg

No-load Speed Weight **Spare Parts**

Capacity

Power Input Collet

Carbon Brush	2 609 120 149
Switch	2 609 120 274
Rase Plate	2 610 008 124

: 550 W

: 1.5 kg

: 6 mm or 1/4"

: 33,000 rpm

GAS 12-25 L





Capacity

Power Input	: 1,250 W
Container (gross/net)	: 25 / 21 litre
Air Flow Max.	: 63 I/sec
Max. Vacuum Pressure	: 20 mpa
Weight	: 10 kg

- Semi-automatic filter cleaning system,

- 2 in 1: vacuuming and blowing









Dust Free Solution

Dust Extraction Guard (For 4" Grinder) 2 608 000 629	6
Dust Extraction Guard (For 5" Grinder) 2 605 510 224	
GDE 125 FC-T (For 5" Grinder) 1 600 A00 3DK	
GDE 24 (GSB & GBH up to 24mm ø) 1 600 A01 M9V	
GDE 68 (Up to 60mm ø) 1 600 A00 1G7	
GDE 162 (Up to 162mm ø) 1 600 A00 1G8	•
GDE 16 1 600 A00 15Z	0)
GDE MAX (5kg ~ 11kg Demolition Hammer) 1 600 A00 1G9	
GDE HEX (16kg Demolition Hammer) 1 600 A00 1GA	
GDE 18V-16 dust extractor 1 600 A00 51M	
Dust Adaptor (GKS 600 / 7000) 2 608 000 563	

GLM 40





Capacity

Display size : 3.5" Display Resolution : 320 x 240 px Dia.of camera head : 8.5 mm Length of camera cable: 120 cm : 4 x 1.5V LR6(AA) Batteries

/ 10.8V or 12V Li-ion Battery Weight : 0.64 kg





Capacity

Laser Diode : 635 nm, <1mW Measuring Range : 0.15 - 30 m Measuring Accuracy : ± 2 mm : m/cm, ft/inch Measuring Units : 2 x 1.5V LR03 (AAA) Batteries Weight : 0.1 kg





Capacity

Laser Diode : 635 nm, <1mW Measuring Range : 0.15 - 40 m Measuring Accuracy : ± 2 mm Memory Capacity Measuring Units : 10 : m/cm, ft/inch : 2 x 1.5 V LR03(AAA) Batteries Weight : 0.1 kg





GLM 50 C



Capacity

Laser Diode : 635 nm, <1mW Measuring Range : 0.05 - 50 m Measuring Accuracy : ± 1.5 mm Tilt Sensor Range : 0° - 360° Measuring Units : m/cm, ft/inch : 2 x 1.5 V LR03(AAA) Batteries Memory Capacity : 30 Weight : 0.1 kg

GLM 500 GLM 80





GLM 150 C





Capacity

GLM 250 VF

Laser Diode : 635 nm, <1mW Measuring Range : 0.05 - 50 m Measuring Accuracy : ± 1.5 mm Tilt Sensor Range : 0° - 360° : m/cm, ft/inch Measuring Units : 2 x 1.5 V LR03 (AAA) **Batteries** Memory Capacity : 20 Weight : 0.1 kg









Capacity

Laser Diode : 635 nm, <1mW Measuring Range : 0.05 - 80 m Measuring Accuracy : ± 1.5 mm Measuring Units : m/cm, ft/inch Batteries : Lithium-lon Voltage : 3.7 V : 0.14 kg Weight



▲² 🚫 Capacity

Laser Diode : 635 nm, <1mW Measuring Range : 0.05 **-** 100 m Measuring Accuracy : ± 1.5 mm Measuring Units : m/cm, ft/inch Batteries : Lithiun-lon Voltage : 3.7 V

: 0.14 kg







Capacity

Laser Diode	: 635 nm, <1mW
Measuring Range	: 0.08 - 150 m
Measuring Accuracy	y : ± 1.5 mm
Measuring Units	: m/cm, ft/inch
Batteries	: 3 x 1.5V LR06 (AA)
Tilt Sensor Range	: 0° - 360°
Weight	: 0.23 kg

Detector

D-tect 120

GMS 120

Weight



GIS 1000 C





Capacity

Laser Diode	: 635 nm, <1mW
Measuring Range	: 0.05 - 250 m
Measuring Accuracy	: ± 1.0 mm
Measuring Units	: m/cm, ft/inch
Batteries	: 4 x 1.5V LR03 (AAA)
Weight	: 0.24 kg







F

	Drywall		
Detection Object	: Ferrous metals,		
non-ferrous metals	, live cables, wooden		
objects and *water-filled plastic pipes			
Max. Detection Depth	n: 120 mm		
Accuracy	: ± 10 mm		
Power Supply	: 4 x 1.5 V LR6(AA)		
Weight annroy	. 0.5 kg		



Capacity

Max. Measuring Depth	: 120 mm
Live cables	: 50 mm
Wooden beams	: 38 mm
Metal (magnetic)	: 120 mm
Metal (non-magnetic)	: 80 mm
Batteries	: 1 x 9 V 6LR61
Weight	: 0.27 kg







Capacity Resolution of

Infrared Sensor : 635 nm, <1mW Working Range : 0.1 - 5 m Temperature Range : -40°C to + 1000°C Measuring Accuracy: ± 1.0°C (0°C - 100°C) Batteries : 4 x 1.5V LR6(AA) / 10.8V or 12V Li-ion Battery Relative Humidity : 0 - 100 % Accuracy : ± 2 %

Storage Medium : 200 Images Weight : 0.56 kg

GTC 400 C





Capacity

Resolution of Infrared Sensor

: 160 x 120 Temperature Range: - 10°C to + 400°C

Measuring accuracy: ± 3.0°C

: 4 x 1.5V L R6(AA) / Batteries 10.8V or 12V Li-ion battery

Weight : 0.54 kg

GIS 500









Capacity

Weight

Laser diode 635 nm Laser Class . 2 Operating temperature : - 5°C - 50°C : -20°C - -70°C Storage temperature : 2 x 1.5 V LR6(AA) Batteries

: 0.2kg

: 630 - 650 nm, <1mW

: 5/8" on rotation mount

4 x 1.5 V LR6(AA)

: 15 m

: 0.54 kg

Working range of plumb point : 5 m

Leveling Accuracy : ± 0.2 mm / m

Self-levelling Range: ± 3°

Line Laser

GCL 2-15 G







Capacity

Laser diode: Line : 500 - 540 nm, < 10 mW Point: 630 - 650, < 1 mW

Working Range : 15 m Working range of

plumb point : 10 m (up and down)

Self-leveling range: ± 4° Leveling Accuracy : ± 0.3mm / m Tripod Mount : 1/4", 5/8" : 3 x 1.5 V LR6(AA) Batteries

Weight : 0.49 kg





GLL 30 G



Capacity

Laser Diode : 500 - 540 nm, <5mW Working Range : 10 m Leveling Accuracy : ± 0.8 mm / m Self-levelling Range : ± 4° Tripod Mount : 1/4" 2 x 1.5 V LR6(AA)

Batteries 0.25 kg Weight

GCL 2-50 CG

GLL 3-15 X

🕰 🚫

Capacity

Laser Diode

Working Range

Tripod Mount

Batteries

Weight









Capacity

Laser diode: Line : 500 - 540 nm, < 10 mW Point: 630 - 650, < 1 mW

Working Range : 20 m

(50m with Receiver LR 7)

Working Range of

plumb point : 10 m (up and down)

Leveling Accuracy : ± 0.3 mm / m Self-levelling Range : ± 4°

Tripod Mount : 1/4"

: 4 x 1.5V LR6(AA) / Batteries 10.8V or 12V Li-ion battery)

Weight : 0.58 kg

Spare Parts

Rotation mount 1 618 C01 11X

GLL 5-50 X





Capacity

Working Range : 15 m Working Range With Receiver LR 6 / LR 7

Working range of plumb point : 5 m Leveling Accuracy* : ± 0.2 mm / m Self-levelling Range: ± 3°

Tripod Mount : 5/8" on rotation mount Batteries : 4 x 1.5 V LR6(AA)

Weight : 0.54 kg

Spare Parts

Rotation mount 1 618 C01 11X

GLL 3-80





Capacity

Weight

GLL 8-40 E

: 630 - 650 nm, <10mW Laser Diode Working Range : 30 m Working Range With Receiver LR 6 / LR 7 : 120 m (diameter) Leveling Accuracy : ± 0.2 mm / m Self-levelling Range : ±4° Tripod Mount : 1/4" & 5/8" Plane : 3 : 4 x 1.5 V LR6(AA) Batteries

: 0.82 kg

GLL 3-80 CG







Capacity

Laser Diode : 500 - 540 nm, <10mW Working Range : 30 m Working Range With Receiver LR 7 : 120 m (diameter)

Leveling Accuracy : ± 0.2 mm / m Self-levelling Range: ±4° Batteries

: 4 x 1.5V LR6(AA) / 10.8V or 12V Li-ion battery Tripod Mount : 1/4" & 5/8" Weight : 0.9 kg

Point Laser

GPL 5





Capacity

Laser Diode : 635 nm, <1mW Working Range : 30 m : ± 3° / ± 5° laterial / Self-leveling range Iongitudinal Leveling Accuracy ± 0.3 mm Tripod Mount : 1/4" Batteries 3 x 1.5 V LR6(AA) Weight : 0.25 kg

Electronic Line Laser

GLL 5-40 E





Capacity

Laser Diode : 635 - 650 nm, <1mW Working Range : 15 m Working Range With Receiver LR 5 : 40 m : ± 0.1 mm / m Leveling Accuracy Self-levelling Range : ± 3° Tripod Mount : 5/8" Batteries 4 x 1.5 V LR6(AA) Weight : 1.1 kg





Capacity

Laser Diode : 635 - 650 nm, <1mW Working Range : 15 m Working Range With Receiver LR 5 : 40 m : ± 0.1 mm / m Leveling Accuracy Self-levelling Range : ± 3° Tripod Mount : 5/8" Batteries : 4 x 1.5 V LR6(AA) Weight : 1.1 kg

GRL 300 HVG

*GAM 220

*GIM 60 L





Capacity

Laser Diode : 635 nr	n, <1mW
Working Range	: 10 m
Levelling Accuracy	: 0,3 mm/m
Self-levelling Range	: ± 4°
Batteries	: 4 x 1.5 V LR06(AA)
Tripod Mount	: 1/4" & 5/8"
Weight	: 0.58 kg



GREENLASER Technology

Capacity

Weight

Laser Diode	: 532 nm, <5mW
Working Range With	
Receiver LR 1G	: 150 m (radius)
Leveling Accuracy	: ± 0.1 mm / m
Tripod Mount	: 5/8"
Ratteries	. 2 v 1 5V L R20(D)

: 1.8 kg



Capacity

Measurement Range	: 0 - 220°	
Electronics Measurement		
Accuracy, Angles	: ±0.1°	
Electronics Measurement		
Accuracy, Vials	: ±0.05°	
Power Supply	: 4 x 1.5V LR6(AA) or	
	4 x 1.2V HR6(AA)	
Weight	: 1.3 kg	



LASER CO

Capacity	
Laser Diode	: 650nm, <1mW
Measurement Range	: 0° - 360°
Electronics Measurem	nent
Accuracy 0° / 90°	: ±0.05°
Electronics Measurement	
Accuracy at 1° / 89°	: ±0.1°
Laser Working Range	: 30 m
Laser Accuracy	: ±1mm / m
	horizontal levelling
Batteries	: 4 x 1.5V LR6(AA) o
	4 x 1.2V HR6(AA)

*GIM 60



Capacity

Measurement Range : 0 - 360° (4x90°)
Electronics Measurement
Accuracy 0° / 90° : ±0.05°
Electronics Measurement
Accuracy at 1° / 89° : ±0.2°
Electronics Measurement
Accuracy, Vials : ±0.057° = ±1 mm/m

Accuracy, Vials : ±0.057° = ±1 mm/m

Power Supply : 1 x 9 V 6LR61

Batteries : 4 x 1.5V LR6(AA) or
4 x 1.2V HR6(AA)

Weight : 0.77 kg

*GIM 120



Capacity

Measurement Range : 0 - 360°
Electronics Measurement
Accuracy 0° / 90° : ±0.05°
Electronics Measurement
Accuracy at 1° / 89° : ±0.2°
Electronics Measurement
Accuracy, Vials : ±0.057° = ±1 mm/r

Accuracy, Vials : ±0.057° = ±1 mm/m

Power Supply : 4 × 1.5V LR6(AA) or 4 × 1.2V HR6(AA)

Weight : 1.4 kg

Tripod





Capacity
Work Height : 55 - 157 cm
Tripod Thread : 1/4"
Weight : 1.3 kg
For DLE, GLM, GLL & GPL category

BT 150 (%")

Weight



: 0.9 kg

 Capacity

 Work Height
 : 52 - 154 cm

 Tripod Thread
 : 5/8"

 Weight
 : 1.1 kg

BT 160



Capacity

Work Height	: 97 - 160 cm
Tripod Thread	: 5/8"
Weight	: 4.1 kg

For GRL & GOL category

BT 170 HD



Capacity

Work Height	: 107 - 165 cm
Tripod Thread	: 5/8"
Weight	: 5.5 kg

For GRL & GOL category

*BT 300 HD



 Capacity

 Work Height
 : 122 - 295 cm

 Tripod Thread
 : 5/8*

Weight : 7.5 kg
For GCL, GLL & GLM category

Measuring Rail

R 60



Capacity

Comes complete with :	Protective Case,
Charger, Manufacturer's	Certificate
Measuring Range :	0 - 360°
Accuracy of inclinometer:	± 0.2°
Audible Signals :	at 0° and 90°
Dimensions (L/W/H) :	610 x 58 x 30 mm

For GLM 80

*BT 350

LR 7

RM 3









Cap	

Max Height
Weight
For GLL & GPL category : 140 - 350 cm : 2.5 kg

CapacityWorking Range : 5 - 50 m
Measurement Accuracy, Fine: ± 1 mm : 5 **-** 50 m Measurement Accuracy, Rough: ± 3 mm

Compatible with Red Laser: GLL 5-50 X

Power Supply: 2 X 1.5 V LR03 (AAA) : 0.12 kg

Capacity
Working Range : 5 - 50 m
Measurement Accuracy Fine : ± 1 mm
Measurement Accuracy, Rough: ± 3 mm : 5 **-** 50 m Compatible with Green and Red Laser
Power supply : 2 x 1.5 V LR6 (AA) Weight, approx. : 0.15 kg

Capacity

Working Range : 20 m : 2 x 1.5V LR03 (AAA) (with RC 2) Batteries Weight : 0.46 kg

Universal Holder

BM 1









Capacity Tripod Thread : 1/4" Weight : 0.5 k
For GLL, GPL & GLM category : 0.5 kg









EasyAquatak 100



Capacity

Motor Output	: 1,200 W
Max. Pressure	: 100 bar
Max. Flow Rate	: 300 l /h
Max. Temp	: 40°C
Hose Length	: 3 m PVC
Voltage	: 230 / 240 V
Frequency	: 50 / 60 Hz
Weight	: 3.0 kg

EasyAquatak 110



Capacity	
Motor Output	: 1,300 W
Pressure	: 110 bar
Flow Rate	: 330 l /h
Max. Temp	: 40°C
Hose Length	: 3 m PVC
Voltage	: 230 / 240 V
Frequency	: 50 / 60 Hz
Weight	: 3.8 kg

Spare Parts

Trigger	F 016 F05 280
Hose (6m)	F 016 800 360
Evtension Hose (6m)	F 016 800 361
Lance	F 016 F05 017
3 in 1 Nozzle	F 016 800 508

EasyAquatak 120



Spare Parts

Capacity	-
Motor Power	: 1,500 W
Pressure	: 120 bar
Flow Rate	: 350 l/h
Max. Temp	: 40°C
Hose Length	: 5 m PVC
Weight	: 5 kg

Weight



: 6.8 kg

UniversalAquatak 125

Handle	F 016 F05 280
Hose	F 016 800 360
Lance	F 016 F04 462

UniversalAquatak 130



Capacity

Motor Output	: 1,700 W
Pressure	: 130 bar
Flow Rate	: 380 I /h
Max. Temp	: 40°C
Hose Length	: 6 m PVC
Weight	: 7.8 kg

AdvancedAquatak 140



Capacity

AdvancedAquatak 150



Capacity

Motor Power	: 2,200 W
Pressure	: 150 bar
Flow Rate	: 480 l /h
Max. Temp	: 40°C
Hose Length	: 8 m PU
Weight	: 21.1 kg



High Pressure Cleaner

GHP 5-13 C





Capacity

Motor Power	: 2,300 W
Maximum Pressure	: 140 Bar
Maximum Flow Rate	: 520 I/h
Hose Length	: 8 m
Weight	: 16.5 kg

Spare Parts

- par - ar to	
Handle	F 016 L72 097
Jet Pipe	F 016 L72 098
Hose (9m)	F 016 F04 523

GHP 6-14



Capacity

Motor Power	: 2,600 W
Maximum Pressure	: 150 Bar
Maximum Flow Rate	: 650 I /h
Hose Length	: 10 m
Weight	: 25.6 kg

Handle	F 016 L72 097
Jet Pipe	F 016 L72 179
Hose (Om)	F 016 F04 F22





Bosch 110V Power Tools

Model	Description	
GBH 2-23 RE	Rotary Hammer SDS Plus	
GBH 2-26 RE	Rotary Hammer SDS Plus	
GBH 5-40 D	Rotary Hammer SDS Max	
*GBH 8-45 D	Rotary Hammer SDS Max	
GBL 800 E	Blower	
GCO 2000	Cut Off Saw	
*GDM 13-34	Marble Cutter	
GDS 18 E	Impact Wrench	
GGS 28 LC	Straight Grinder	
GHG 20-63 kit	Heat Gun	
*GHO 10-82	Planer	
*GSA 1100 E	Sabre Saw	
GSB 10 RE	Impact Drill, 10 mm Chuck	
GSB 16 RE	Impact Drill, 13 mm Chuck	
GSH 5 X Plus	Breaker (17 mm Hex Shank)	
*GSH 5 CE	Breaker SDS Max	
GSH 9 VC	Breaker SDS Max	
GSH 11 E	Breaker SDS Max	
GSH 11 VC	Breaker SDS Max	
GST 65	Jigsaw	
GST 25 M	Jigsaw	
GWS 6-100	4" Grinder (100+6)	
*GWS 11-125 P	5" Grinder Paddle / DMS	
GWS 20-180	7" Grinder	



Carbon Brush Guidelines

Effective 1st January 2017

Model No.			Carbon Brush Part No.	Price (S\$)
GAS 11-21			1 609 203 A00	15.00
GBH 2-20 RE	GHO 10-82	GBS 75 A	1 607 031 222 (replacing 2 604 321 905)	5.50
GBH 2-24 RE / DRE	GBH 2-23 RE	GBH 2-26 RE / DFR	, , ,	
GBH 3-28 DFR	GBH 2-23 REA	GSB 20-2 RE (New)	1 617 000 525	8.00
GBH 2-26 RE	GBH 2-26 DRE	GBH 2-26 E	1 607 014 116 (replacing 1 607 031 226)	6.00
GBH 36 V-LI			1 617 014 142	9.00
GBH 4-32 DFR			1 614 321 079	12.00
GBH 8-45 D		GSH 9 VC	1 617 000 A50	16.00#
GBH 7-45 DE	GBH 7-46 DE		1 617 014 135	15.90
GBH 24 VRE	GBH 24 V		1 617 014 131	5.50
GBH 2 SR	GBH 2-20 SRE		1 607 031 230 (replacing 1 617 014 127)	6.00
GBH 4 DSC	GBH 4 DFE		1 617 014 124	8.00
GBH 3-28 E			1 617 014 137	12.50
GBH 5 DCE	GSH 5 CE	GSH 4	1 607 031 225 (replacing 1 617 014 122)	12.50
GBL 800	GBL 800 E		1 604 321 129	8.00
GBM 16-2 RE (Old)	GBM 23-2 RE	GGS 6 S	3 607 014 012	24.00
GCM 10 M	GCO 14-24 J / 2000	GCD 12 JL	1 607 014 171 (replacing 1 607 014 154)	10.00
GCM 10 S			1 609 203 L02	15.00
GCM 10 MX			1 619 PA7 057	26.50
GCM 10			1 619 P04 451	20.00
0,011,10			1 619 PA4 025	3.10
GDM 13-34			1 619 P06 304	5.00
GDS 18 E			1 619 PA2 438	11.00
GDR 14.4 V-LI	GDX 18 V-LI	GDS 18 V-LI	2 609 199 169	9.50
GEX 125-1 AE	GSS 230	GDO 10 V EI	2 609 120 199	9.65
GGS 28 C / LC	GPO 12 CE		1 607 014 176 (replacing 1 607 014 172)	7.00
GGS 3000 L	GWS 6-100	GWS 060	1 001 014 17 0 (replacing 1 007 014 172)	1.00
GGS 5000 L	GWS 750-100	3110 000	1 607 031 223 (replacing 1 607 014 145)	2.80
GKS 7000	3,113,133,133		1 619 P10 063	6.00
GKS 190 (New)			1 619 P06 346	9.90
GKS 190 (Old)			1 619 P01 317	8.20
GMR 1			2 609 120 149	9.70
GSA 1100 E			2 610 956 917	5.00
GSB 16 RE (Old) (700W)			2 604 337 059 C/W B. Holder	9.00
GSB 16 RE (New) (750W)	GBM 10 RE / 13 RE	GSB 10 RE / 13 RE	2 610 391 290 (replacing 2 604 321 917)	6.50*
GSB 16 RE (Oldest)	GBM 13 HRE	GSB 20-2	1 607 031 222 (replacing 2 604 321 905)	5.50
GSG 300	0.B. 10 1.11.2	302202	1 607 014 17J (replacing 2 604 320 911)	8.00
GSH 11 E	GSH 16-30		1 617 014 126	10.00
GSH 388 / X	GBH 5-38 D	GSH 5		
GSH 5 X	GBH 5-40 D	GSH 5 CE	1 617 014 138	10.00*
GSR 36 V-LI			2 607 034 904	11.00
GST 80 PBE	GGS 27	GGS 27 L		
GST 25 M	GST 60 PBE	GNA 2.0	1 607 031 228 (replacing 2 604 320 912)	6.20
GST 54			1 607 031 239 (replacing 2 604 321 904)	6.20
GST 65			2 604 321 919	6.00
GWS 7-100	GWS 7-100 T / ET	GPO 250 CE	1 619 P02 870	2.80
GW0 / 100		GWS 11-125 CI	1 607 014 176 (replacing 1 607 014 172)	7.00
	GWS 13-125 CI	GWS 15-150 CI	1 607 000 V37	7.50*
GWS 20-180	GWS 20-230	GCO 200	1 607 014 171 (replacing 1 607 014 154)	10.00
			DREMEL	
3000	300		2 615 298 790	6.30

[#] Price reduction.



WARRANTY

This serves to inform all Bosch Power Tools are guaranteed against manufacturing defects for a period of 6 months from the registered date of purchase (Bosch Measuring Tools, GHP Range High Pressure Cleaners and HEAVY DUTY Range Power Tools are entitled to 1 Year Warranty, except Bosch Hot Air Guns, Bosch Batteries and Bosch Chargers which are entitled to 6 months warranty. Terms and Conditions apply).

This guarantee, however, does not cover damage caused by accident, misuse, unauthorised repairs, tampering, additions and modifications made to the tool in any manner.

保证

谨此通知阁下有关所有博世电动工具享有为期六个月之生产损坏保证,有效期从购买登记日算起. (博世电子测量器,博世 GHP 高压清洗机系列及博世 HEAVY DUTY 系列享有1年保证,除了博世热风机,博世电池和博世充电器享有6个月保证. 附带条规).

无论如何,上述保证并不包括有关电动工具因意外,错误使用、非授权维修、附加及修换或其他方式所造成的损坏及故障.



For further enquiries, please call **1 800 333 8 333**Mon - Fri 8.30am - 5.30pm
www.bosch-pt.com.sg

Key To Symbols



Double Insulation



Electronic Control



Rotation Stop



Constant Electronic



Forward / Reverse Rotation



Overload Clutch





Spindle Lock



Saw Blade Pendulum Action



Dust Extraction



Bosch SDS System



SDS-Plus Tool Holder



Slim Grip





SDS-Max



SDS-Plus Quick Exchange System



SDS-Max Quick Exchange System



SDS-Clic Quick Clamping System



Velcro Fastening



Inox
For a perfect
finish on
stainless steel



Easy Fit



Turbo Blower



Removable Cable



Torque Control



Restart Protection



Fine Depth Adjustment



Direct Cooling and Additional Air Inlets



Kick Back Stop



Brushless Motor













While all care has been taken to ensure that the information contained in this publication is correct, no responsibility can be accepted for any inaccuracy.



FREE Repair Costs!!





Robert Bosch (SEA) Pte Ltd

11 Bishan Street 21 Singapore 573943 Tel: (65) 6571 2772 Fax: (65) 6571 2784

For further enquiries, please contact

1 800 333 8 333

Mon - Fri: 8.30am - 5.30pm

Authorised Service Centre:

Powerwell Service Centre Pte Ltd
4012 Ang Mo Kio Ave 10,
#01-02 Techplace 1, Singapore 569628
Tel: (65) 6452 1770 Fax: (65) 6452 1760
Email: ask@powerwellsc.com